Egyptian Informatics Journal 23 (2022) 73-82

Contents lists available at ScienceDirect



Egyptian Informatics Journal

journal homepage: www.sciencedirect.com

AgroSupportAnalytics: A Cloud-based Complaints Management and Decision Support System for Sustainable Farming in Egypt



EGYPTIAN Informatics

JOURNAL

Kamran Munir^{a,*}, Mubeen Ghafoor^a, Mohamed Khafagy^b, Hisham Ihshaish^a

^a Computer Science Research Centre (CSRC), Department of Computer Science and Creative Technologies, University of the West of England (UWE), Bristol, United Kingdom ^b Faculty of Computers and Information, Fayoum University (FU), Egypt

ARTICLE INFO

Article history: Received 10 February 2021 Revised 24 May 2021 Accepted 12 June 2021 Available online 30 June 2021

Keywords: AgriTech Sustainable Farming Decision Support Systems Big Data Analytics

ABSTRACT

Sustainable Farming requires up-to-date advice on crop diseases, patterns, and adequate prevention actions to face developing circumstances. Currently, in developing countries like Egypt, farmers' access to such information is extremely limited due to the agriculture support being either not available, inconsistent, or unreliable. The presented Cloud-based Complaints Management and Decision Support System for Sustainable Farming in Egypt, named as AgroSupportAnalytics, aims to resolve the problem of both the lack of support and advice for farmers, and the inconsistencies in doing so by current manual approach provided by agricultural experts. Key contribution is the development of an automated complaint management and decision support strategy, on the basis of extensive research on requirement analysis tailored for Egypt. The solution is grounded on the application of knowledge discovery and analysis on agricultural data and farmers' complaints, deployed on a Cloud platform, to provide farming stakeholders in Egypt with timely and suitable support. This paper presents the overall system architectural framework along with the information and storage services, which have been based on the requirements specifications phases of the project along with the historical data sets of past 10 year of farmers complaints and enquires in Egypt.

© 2022 THE AUTHORS. Published by Elsevier B.V. on behalf of Faculty of Computers and Information, Cairo University. This is an open access article under the CC BY-NC-ND license (http://creativecommons. org/licenses/by-nc-nd/4.0/).

1. Introduction

Cultivating soil, producing crops, and preparation and distribution of the resulting products is a practice that dates back thousands of years, and since has been playing a vital role in contributing to the global economy. In many developing countries, agriculture is a major source for income and employment in rural communities which constitute 45% of the world's population. Around 26.7% of the world population secure their livelihoods from agriculture [1]. Yet, despite its historical impact on food security, employment and socioeconomic development and stability, the sector still faces structural weaknesses and challenges. These include, but not limited to, pests, vulnerability to climate change,

Peer review under responsibility of Faculty of Computers and Information, Cairo University.

ELSEVIER Production and hosting by Elsevier

inadequate farming practices and uninformed decision making related to planning, support and protection. The lack of effective support for farmers to adopt good agricultural practices and prevention methods are yet another factors that hinder both the productivity and food security in large scale rural communities [2]. Farmers need up-to-date advice on crops' diseases, crop patterns and adequate prevention actions to face developing circumstances. Currently, farmers' access to such information is limited due to current support system being inconsistent, unreliable and often not timely – hence delivered advice can become irrelevant.

Over the last two decades, advancements in the agricultural industry has been made through the application of data analytic tools and decision support systems (DSS), with noticeable impact in irrigation management, precision agriculture and optimal farming [3]. Though these systems are very useful in offering structured analysis and information to the farmers in a step by step manner, difficulty in usage due to their sophisticated nature, especially for farmers with low literacy in developing countries is often times a challenge. Several systems exist, including related informal forums [4], social networks [5], and interactive voice response systems [6] where peers and experts interact with each other and exchange suggestions and opinions on issues raised by farmers. Govern-

https://doi.org/10.1016/j.eij.2021.06.002

1110-8665/© 2022 THE AUTHORS. Published by Elsevier B.V. on behalf of Faculty of Computers and Information, Cairo University. This is an open access article under the CC BY-NC-ND license (http://creativecommons.org/licenses/by-nc-nd/4.0/).

^{*} Corresponding author.

ments have also tried to handle enquiries and concerns raised by farmers via establishing agri-centres at rural hubs where experts provide suggestions on farmers' complaints and enquiries by telephony [7]. Whilst this approach seems to facilitate reasonable results, nonetheless, due to the high user demand, it is practically not feasible to provide effective response to extremely large numbers of phone calls, and does not offer a structured way to keep track, and use, of the historic record of enquiries made, resolved and otherwise. Moreover, providing adequate responses for farmers' queries is difficult for domain experts as comprehensive information regarding the context of the problem (corp, area, historic information, etc.) and underlying issues may not be adequately communicated through conventional phone calls. For a sustainable farming practice, the development of an automated query/complaint management system is still an open problem. Mohit Jain et al. [8] proposed a conversational agent for resolving farmer queries by using IBM Watson Speech-based system and Google Translator. However, there is still a high demand for efficient query/complaint management system to enhance the usability and acceptability aspects for farmers with limited literacy while keeping the system highly scalable, available around-the-clock and have manageable overheads.

This study aims to resolve the problem of support and advice for farmers in place of the current manual system, deployed in Egypt. by presenting a framework for Complaint Management and Decision Support System for Sustainable Farming (AgroSupportAnalytics). It is based on the application of knowledge discovery and analytics on agricultural data and farmers' complaints, deployed on a Cloud platform. The automated system is to provide adequate and timely advice for farmers upon their enquires/ complaints, and also to foresee near future development of circumstances by the experts. Consequently, enabling agricultural experts to broadcast early warning signals of threats, mainly pests and disease, and the needed prevention actions to be undertaken by farmers. The system can be deployed to serve villages around farming fields in Egypt and will aim at improving welfare and development in rural parts of the country, and open opportunities for further research and development in the field.

The rest of the paper is structured as follows: In Section 2, a literature review of decision support and expert systems in agriculture is presented. Section 3 describes the system requirements and applications constraints. Section 4 presents the system architecture with an illustration of the services/features offered by AgroSupportAnalytics system. In Section 5, we present the software application architecture. The N-tiered architectural representation of the proposed system is described in Section 6. Section 7 offers the subsystem layering and component-level functionalities details. Section 8, presents the Applications of the AgroSupportAnalytics system along with a brief case study of farmer query and complaint response that serves as a demonstrative proof of system. Section 9 concludes the paper.

1.1. Existing farmer complaint processing approach

Agriculture in Egypt absorbs over 30% workforce and provides livelihood to more than 50% of rural population, but contributes only 11% to national GDP in 2019 [9]. This is mainly because each year a large portion of crops are wasted due to pests and diseases and also due to obsolete farming practices. It is believed, therefore, that timely farmers' complaint resolution and access to information and expertise advice is vital to achieve sustainable and quality agriculture production. The existing farmers' complaint management process follows a conventional query (complaint) submission approach where farmers deliver, usually manually, their complaints and needs for support to their respective 'agricultural associations' distributed across Egypt. These, being in Arabic text, are received and then submitted to one of the national 'centers' distributed over the country to offer support for farmers in their villages. Several agricultural experts working at these centers subsequently process farmers' enquiries, either instantly or by consulting the Agricultural Research Center (ARC) via an interface designed for the purpose. A recommendation is usually provided. Most of the times, however, a 'no known solution' is delivered ' usually via phone calls. The portal provided by ARC offers access to a database of complaint-support pairs, which can sometimes features issues of inconsistency, redundancy, lack of structure, or missing value. The flow of the existing manual querying system is shown as Fig. 1. Even with a swift "round" of consultancy provided by the system, response from experts can get significantly delayed, mainly due to a large number of sent queries (in the order of tens of thousands). Consequently, farmers, get an answer when it is too late for them to act. Similarly, the support provided by experts deals only with farmers' instant complaints, lacking near future perspective on developing circumstances, and thus advice.

2. Related literature review

For nearly two decades, decision support systems (DSS) and data analytics have become efficient tools for providing precision agriculture and farming. Recently, Big data technologies are being widely adapted in agriculture domain mainly because the agriculture related data sets (including real time) are becoming extremely large and complex that it is becoming difficult to process them using on–hand data management tools and/or traditional data processing applications. CropSyst [10] is a DSS developed into a suite of programs, including a crop simulator, a weather forecast generator, GIS (Geographic Information System) modeler program, and a watershed utility program. CropSyst aims to simulate and optimize

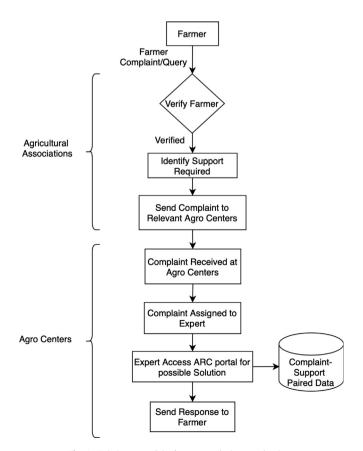


Fig. 1. Existing complaint/query resolution mechanism.

features like the soil water budget, soil–plant nitrogen budget, crop canopy and root growth, and yield. The AquaCrop [11] model evaluates the production of maize crop under semi-arid climate conditions. García-Vila and Fereres later combined an economic model with the AquaCrop simulator to optimized farm-level irrigation [12]. Paredes et al. analysed and predicted the impact of irrigation management strategies against yield and economic returns of maize crop [13]. In [14], an inferential framework is used to examine the soil moisture based on environmental weather conditions such as moisture, precipitation, temperature and canopy coverage variation. Giusti and MarsiliLibelli [15] introduced an inference based fuzzy DSS to optimally find irrigation actions based on the crop and site characteristics and conserving the water usage.

Perini and Susi [16] discussed the design and development aspects of a pest management DSS that can be used by the members of advisory services including pest experts and technicians. Xu et al.[17] introduced an agricultural ecosystem management systems to extracts, manage and analyze data regarding terrain, land utilization and planting. Kurlavičius et al. [18] introduced a DSS for sustainable agriculture to predict the optimal crops grown and animals kept in particular regions, The system also predicts the resources required to carry out these activities under the varying environmental conditions.

Antonopoulou et al. introduced a Web-based DSS to let farmers find the appropriate crops based on their regional and environmental conditions and also provide the best cultivation strategies and periods [19]. In [20] a DSS for Farm Management Information Systems(FMIS) is proposed using cloud and external web services. Kaloxylos et al. later, proposed implementation of a cloud-based FMIS for managing a greenhouse [21]. Fountas et al. [22], Tayyebi et al. [23] and Tan [24] proposed perspectives of cloud computing as the key drivers in future development of FMIS and precision agriculture. Big data mining can facilitate the extraction of useful information from complex, variable, and large volume of the dataset [25], therefore can improve a DSS's accuracy in various fields. The Millennium Project [26,27]; for example, has identified many interesting challenges related to clean water, sustainable developments, climate changes, population and resources etc. This project has advocated the use of big geospatial data to save energy with eco-routing, i.e., avoiding congestion, stopping at red lights, turning points, and identifying elevation changes. Furthermore, a fuel consumption minimising technique has been proposed to achieve best travel time with reduced travel distance.

Recently, an unprecedented growth of Data Force Analytics enabled utilisation of big data technologies and digital sensors to manage data efficiently. Adopting such an approach in the field of agriculture can bring many benefits to support decisions. Nevertheless, data analytics still faces many challenges of handling extensive data and diverse data sets like semi-structured, unstructured, and streaming data. Therefore, in such Data Force Analytics developments there will be a strong need to effectively utilise datasets to facilitate users in finding their needs efficiently and effectively e.g. a qualitative study in [28] points out a co-evolving tool to understand such needs/skills.

Recently, organisations have started to use the concept of Self-Service Analytics to encourage professionals or workers to perform queries with IT support and generate reports independently [29]. The framework proposed in [29] provides matrix called the governance of Self-Service Analytics (GOSSA), which uses the power of business intelligence (BI) tools and platform to support IT-enabled analytic content development to help experts find the best solutions and get the decision rapidly.

The geodatabase contains a visual analysis of tabular data to achieve the primary utilisation of practising BI system and GISs in data analytics [30]. The Puerto de la Luz is a SmartPort [30]

solution, enabling real-time monitoring and collection of sensor data in a seaport infrastructure. It is a web-based GIS application, which uses an open-source big data architecture to achieve its functionality. The system is deployed on the Puerto de La Luz seaport and applied to data from two system sensors.

The Spatial Decision Support System (SDSS) is an extension of DSS application [31], which supports an improvement in decision-making compared to non-spatial data. In particular, SDSS in agriculture has a positive impact on improving decision making [32]. SDSS benefited from the greater public availability of spatial data and the more flexible software, which enables its integration/-modelling into the geographic information system [33]. In addition, an open-source SDSS project known as MicroLEIS DSS [34] aids agriculture soil protection and land sustainability. It comprises valuable tools and techniques for decision-making in a wide range of agro-ecological schemes. This system builds on statistics, databases, neural networks, expert systems, Web technology, and GIS applications.

The SDSS for agricultural land management [35], helps in decision making for the land management of food crops. It also aids in testing, validating and sensitivity checking of the decision models. The study revealed that SDSS is developed on Compromise Programming modules to produce spatial information integrated with fuzzy set and analytic hierarchy(AHP). SDSS utilises input information in operation, for instance, information from field experts and its applications.

Whilst noticeable progress has been made in digital support systems, nonetheless, most of the proposed DSS have been put forward to handle aspects related to precision agriculture, irrigation management and optimal farming. Additionally, not much, if at all, have been proposed around facilitating support for farmers in terms of addressing their enquiries, questions and complaints, and optimising the whole process efficiently, besides providing insights to the beneficiaries from the vast amount of historic data, and recorded experience. The aim of this study, therefore, is to design and develop a system by considering the unique requirements of the farmers into accessing information whilst enhancing the overall system's usability and acceptability. That is, the proposed DSS enables farmers to access information and experts' advice; for example, information regarding the choice of seeds to sow, optimal harvesting times, knowing how to treat and combat plant diseases and pests, weather/calamity based forecasting and advisory etc.

3. System requirements and constraints

The purpose of AgroSupportAnalytics is to manage farmers enquiries and complaints, while replacing the current manual system, which would additionally result in an overall reduction of the costs of running the system. The system will need comply with agricultural standards, and maintain high quality expert response by ensuring access to timely information, elaborate estimation, record-keeping and knowledge extraction using data mining (to help in decision making) tools. The derived functional and nonfunctional requirements are detailed as follows:

3.1. Functional requirements

Following are the key functional requirements that are considered in designing the architecture of this project:

 Development of a web application that allows farmers to input their queries and complaints in free text supported by a fixed set of pre-defined questions, which are then resolved by agriculture experts.

- Storage of all queries and complaints and their solutions in a centralised data storage hosting observations, support and analytics toolkits.
- Analyses of the queries and complaints through data analytics techniques, for matching optimisation and pattern detection.
- Enabling an automated support response based on semantic similarity approximation to preexisting complaints within the historical complaint's datasets.

3.2. Non-functional requirements

Following are the non-functional requirements that are considered in designing the architecture of this project:

- Usability: an important factor in determining whether the farmer uses and relies on the new system, widely. Usability in agriculture is complex, particularly due to farmers' lack of awareness and experience in dealing with digital processes. That is, the system should be easy to use, with suitable features to overcome the potential impediment of digital gap.
- Performance: The system to allow domain experts to search complaints, identify the complaint words from the text, associate them with the attributes of agricultural objects and label them together. In this way, system lets a human expert do required analysis as the software system would do; such that, results of the system against human analysis can be comparable.
- Support-ability: The architecture should support cross-platform.
- Security: To have the ability to prevent unauthorised access and continue to provide service to legitimate users.
- Fault tolerance: The system should be resilient to failures and should restore in case of partial service disruption being it severe or not, hence allowing shorter service recovery times.
- Maintenance and sustainability at lower cost: The system should be sustainable at low cost and have the ability to incorporate changes effectively.
- Scalability: To be scalable in terms of user capacity, i.e. if the number of users/clients grows then system resources can be added to deal with regards to the increased user demand.

3.3. Project constraints

There are some key project constraints that have a significant bearing on the architecture. They are:

- 1. The existing legacy complaints database should be accessed to retrieve all the historical complaints information to assist in answering the new query of the farmer. The AgroSupportAnalytics need to support the data formats of the legacy complaint data.
- 2. The functionality of AgroSupportAnalytics system should be available to the farmer, expert, and administration from remote sites with internet connection.
- 3. All remote accesses are subject to user identification and password control.
- 4. The AgroSupportAnalytics will be implemented as a client–server system. The client-side can be accessed using an internet browser, and the server-side will be deployed on a Cloud.

4. System architecture

The three primary services/features of AgroSupportAnalytics system performs are:

• Effective farmers' access, registration and complaint raising.

- Expert support and predictive insights (provisions and prevention).
- Reporting services, scalability and sustainability.

The system is designed using a client–server architecture, where the client-side is responsible for all user interactions with the system. Clients interact with the server through webservices. The Server applications are deployed on server machines along with a storage for managing data sets. Apart from these services, the AgroSupportAnalytics system also provides user registration and login functionality. A user can interact with the online AgroSupportAnalytics Central Server from the client machine through a web browser. The AgroSupportAnalytics Central Server handles input connections (requests) from clients as well as it hosts user registration and login services. In order to execute user requests the AgroSupportAnalytics Central Server is connected to more back-end services; i) Farmer Complaint service, ii) Historical Search service, iii) Analytics Apps. The overall working of the client service is illustrated in Fig. 2.

5. Software application architecture

Software applications of AgroSupportAnalytics have been designed on the configuration and plugin-based mechanism. This mechanism facilitates support for new workflow management systems and algorithms without altering the core of the system. Since the scope of the project is broad and complex; the overall project requirements can be divided into different applications with varying degrees of independence between the applications. Each application is further divided such that the application logic and business logic can be executed across servers. Moreover, the system under consideration requires faster network communications, high reliability, and excellent performance.

In order to fulfil these design requirements, the n-tier architecture, or multi-layered software architecture is employed where each of the layers corresponds to a different level of abstraction [36]. The N-tier or multi-layered approach is particularly suitable for developing web-scale and cloud-hosted applications very quickly and relatively risk-free [37,38]. N-tier application architecture provides a model by which developers can create flexible and reusable applications. By segregating an application into tiers, developers acquire the option of maintaining, modifying, or adding a specific layer, instead of reworking the entire application. In practice, the tiered architecture greatly simplifies the management of the software infrastructure [39].

In this project, the layered architecture followed is 'closed', meaning a request should go through all layers from top to bottom [40]. Since architecture is broken up into multiple layers, the changes that need to be made should be more comfortable and less extensive than having to tackle the entire architecture. The layered architecture for designing the system enables self-independence between layers [41]. In a given layer, software components that belong to a similar level are organised horizontally, where the components may depend on the processing of each other, and this also makes relevant components to stays in a single compatible layer. This allows for a clean separation between types of components and also helps gather similar programming code together in one location. By isolating the layers, they become independent from one another.

In the layered architecture, although the components from one layer can interact with the components of another layer, but they do not directly depend on other layer's components [42]. Traditional enterprise systems use RDBMS while the NoSQL system is widely adopted due to its excellent performance and high availability for large sets of distributed data. Thus if, for example, we want to change the database from SQL (RDBMS) to NoSQL (such

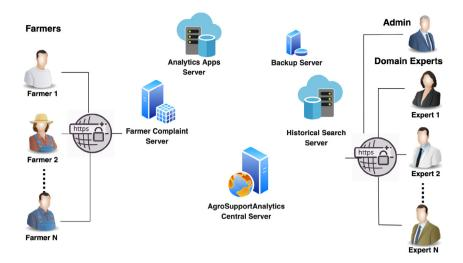


Fig. 2. Overall client/server illustration of AgroSupportAnalytics design.

as Hadoop), this will cause a significant impact on the database layer, but that won't impact any other layers. The adapted layered architectural pattern reduces the communication overhead caused by network traffic to provide faster network communications and efficient system performance. The component-based layered architecture also makes the testing process simple and convenient as individual components from each layer can be tested separately.

6. Architectural representation

This section describes the logical view of AgroSupportAnalytics architecture. The individual plug-in or components are organised in n-tiered layered architecture patterns where the components are arranged in horizontal layers. The AgroSupportAnalytics is designed into four key layers as shown in Fig. 3, i.e.:

- i Applications;
 - ii Information and Analysis Services;
 - iii Data Integration and Storage; and
 - iv Data Sets and Pre-Processing.
- I Application layer: This is the top most layer or tier present in the system. This tier provides presentation services; in simple terms, it is a layer that end users can access directly through a graphical user interface (GUI). This tier can be accessed through from various supported client devices e.g. desktop or mobile device. For the content to the displayed to the user, the relevant web-pages should be fetched by the web browser or other presentation component which is running in the client device. To present the content, it is essential for this tier to interact with the other preceding tiers.
- II Information and Analysis Services layer: In this second tier, business logic of the applications runs. Business logic here is the set of rules that are required for running the application as per the laid down guidelines. In simple words, this layer controls an application's functionality by performing detailed processing. The components of this tier run on a back-end servers. This tier has the objective of providing a quick response time to the end-user and plays a vital role by acting as a glue that binds the user application together by allowing the functions present in different tiers to communicate with each other and display the outputs to the end-user through the web browser. This Information and Analysis Services layer also contains Persistency Service. Here, persistency service provides a mech-

anism for accessing the system data as per user requirements. The core data in the project include: (1) farmer compliant datasets that are collected from various agricultural departments; (2) new user complaints; and (3) online weather datasets. Providing direct access to these datasets is not ideal because a user who is maybe preparing to carry out an analysis may need to select the part of a dataset based on specific characteristics. Filtering giga-bytes of data at run-time is not a trivial task unless it is methodology indexed beforehand for analysis purposes. The persistency services carry out the necessary functions of importing, indexing, and storage of the datasets. This layer provides enhanced scalability and performance to the data and storage tier.

- III Data Integration and Storage layer: This is the third tier of the proposed architecture from the top and is majorly responsible for the storage, maintenance, and retrieval of application data. The application data is stored in a database and file server. Moreover, this layer supports data access logic and provides the necessary steps to ensure that only the data is exposed without providing any access to the data storage and retrieval mechanisms. This layer maintains data independent from the application server and the business logic. The data tier does this by providing an API to the System and Analysis Services layer. The provision of this API ensures complete transparency to the data operations, which are done in this tier without affecting the System and Analysis Services layer. For example, updates or upgrades to the components in this tier do not affect the System and Analysis Services layer.
- IV Data Sets and Pre-Processing layer: It is mainly concerned with the raw historical agriculture data and corresponding semantically structured processed data. This dataset is required to find the similarity between the current farmer's complaint and the available historical agriculture data to provide a suitable solution to the farmer. Data pre-processing is important for bringing the raw historical complaint/response textual data into a form on which its similarity match can be effectively performed with the farmer's new complaint/query. Data pre-processing include operations, such as, tokeniation, stop words removal, normalization, stemming, lemmatization, and part of speech (POS) tagging.

7. Architecture overview and subsystem

Fig. 3 also shows the component level details of individual layers. Moreover, the mutual interaction among layers and their

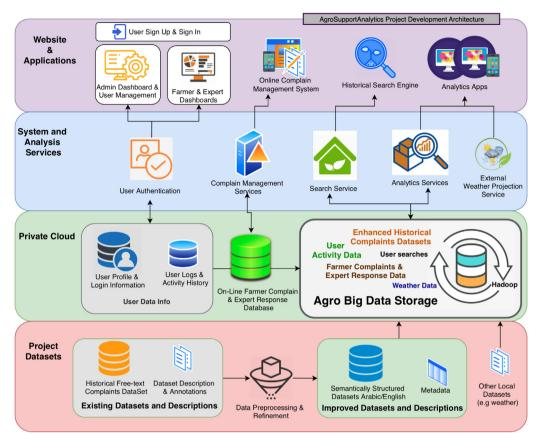


Fig. 3. AgroSupportAnalytics architecture with and underlying components and interactions.

underlying components is also presented. A brief discussion of each layer and their components is provided in the following sections.

7.1. Data sets and pre-processing

In order to develop an automated farmer recommendation system, a tool is designed that can extract knowledge from historic complaint-solution datasets and provide most suitable recommendations (or suggestions) to farmers regarding their new complaints by analysing similar complaints in the historical complaints dataset. Following are the key sub-components and techniques to be used to perform this task:

- I Data Acquisition and Pre-processing of Historical Data: In order to develop an automated tool for farmer recommendation, there was a need to possess a Question/Answer (QA) Dataset of farmer complaints along with experts (specialists) responses for each question (or complaint). Regarding this, a dataset of historical complaint records has been acquired from the Egypt's agriculture centers. This dataset includes the historical records of the textual complaints made by Farmers and the responses provided by the Experts. However, this is Free-text QA Data in somewhat slang Arabic language and it cannot be used in the existing form directly for answering new farmer complaints. A pre-processing and Data Refinement step is imperative to convert this Free-text slang data into Semantically Structured Dataset for further analysis. Moreover, the architecture will allow aggregating weather data into the system, for likely integration with the services focused on predictions, provisions and prevention advices.
- II English Translation of Complaints/Responses: As mentioned, the dataset acquired from the Egypt's agriculture centers contains farmer's historical complaint and responses provided by the Experts in textual formats. This dataset is significant because it contains questions/answers (QA) from diverse agricultural scenarios that contain data for different crop types, soil natures, environment, conditions, pest and diseases, farming and administrative practices. Moreover, the datasets are available in a textual format that very closely resembles the natural form of expression or communication and can be interpreted by natural language processing models. Thirdly, it contains loads of real-world (real scenario) records that are collected over a large period of time by the Egypt's agriculture centers. These features make the dataset unique and it is not only important for answering new complaints of Egyptian Farmers, but farmers and agricultural centers from other parts of the world can also greatly benefit from the overall system developed as an outcome of this project. In today's world of big data analytics, the significance of such datasets is of paramount importance. In order to take full advantage of the dataset, the possibility of translation of the Free-text QA Data in slang Arabic language to semantically structured Dataset in the English language has been explored. This ability is not only giving an option to the Egyptians farmers/experts to query dataset in another language, but also opens available dataset for farmers/ agricultural centers across the world to get benefit.
- III Feature Extraction and Historical Complaint Mapping: Once the QA Dataset are pre-processed, the next step is to build a semantic model from the available textual documents to

extract the most insightful features, that can be further used for the textual data analysis and similarity mapping. The datasets and the extracted features in this layer are made part of the Agro Big Data storage hosted on the Cloud and are used by Search and Analytics Services.

7.2. Data integration and storage

This consists of a back-end database service comprising of various types of data sets, files, and the database management system that manages and provides access to the project data. The datasets are made accessible to the Information and Analysis Services layer by hosting them on the Cloud.

The second major functionality considered in AgroSupportAnalytics is a Farmer Complaint Registration and Expert Response system. This system involves the development of interfaces for the online complain management, which can be remotely accessed to queries. These complaints can be reviewed by experts to provide feedback or suggestions using Expert web-forms. In order to store farmer complaints and associated experts' responses, a new On-Line Farmer Complain and Expert Response dataset storage is established to contain richer data as compare to the available historical complaints data acquired from the Egyptian agricultural departments. Based on this data, extended analysis and predictions could be made possible that goes beyond the natural languagebased textual processing.

Other datasets comprise User Profile and Login Info that includes the profile and login information of the users and user logs and activity history that contains the activities and logs of the Users. The layer also includes Agro Big Data Storage that contains the Historical Complain Dataset, the Online Farmer Complain and Expert Response Dataset. Search and Analytics Services in the Service layer interacts with this dataset in order to extract information from it.

7.3. Information and analysis services layer components

The Information and Analysis Services layer contains back-end software components and provides authentication, persistency, and information services. The authentication is a RESTful web service that operates on top of the User Data Info dataset in the private cloud and authenticates the users. Depending on the authentication result, user access type, and privileges, the user is given access to the modules in the application layer.

The Complaint Management Services interfaces between the Online Complain Management application and the Online Farmer Complain and Expert Response dataset can provide functionalities such as (a) crawl the datasets; (b) make a model based on the structure of dataset; and(c) store both data sets and outcomes, data dictionaries including possible parameters' values, such that these are query-able by other tools and services, and (d) store and index the image files associated with data sets.

The Search Service provides a mechanism to directly query datasets from the Agro Big Data Storage for querying, indexing, and searching based on Historical Search Engine as well as Farmer Complain and Expert Response Data. The Analytic and External Weather Projections services will act as information services and provide an interface between Analytic apps and the Agro Big Data Storage. Based on the Analytic apps information request, these services can query the Agro Big Data Storage dataset and then can apply data-mining, visualization, and machine learning algorithms on the data and then return the information to the Analytic apps.

7.4. Applications layer components

This laver contains user-friendly front-end interfaces designed for farmers and experts to remotely access the web components containing static as well as dynamic content. The front-end content is rendered by the web browser. These components include the User Sign In and Sign Up module, Farmer and Expert Dashboards, and Online Complain Management System. User Sign-In and Sign-Up components are available to authenticate the valid system users. After Sign In, Users can view Dashboards that contains their previous activity and up-coming notifications. In the Online Complain Management System, Farmer can submit their new complaint along with the textual, audio, and imagery data. The complaints are reviewed by the Experts, and they provide feedback or suggestions using Expert interface. These webforms are supported both in Arabic and English texts. This laver also includes Historical Search Engine and Analytics Apps. Using the Historical Search Engine component, users can query the Search Services, which in turn calls the Agro Big Data Storage to find the closest response from Historical Complain Datasets. The Analytics Apps can include analysis and predictions on the existing and/or external data sources to identify and explore patterns of 'cause effect relationships'...

8. Applications of the AgroSupportAnalytics system

This section describes Agro Big Data Information Retrieval service and one selected case study (due to space limitations) of farmer query and complaint response that served as one of the various demonstrative proof of the system. The snapshot of the AgroSupportAnalytics system is shown as Fig. 4.

8.1. Agro Big Data information retrieval through the querying services

In order to access or retrieve information, a method was required to search and query the data from the Agro Big Data storage. This retrieval method facilitates querying the historical complaint data set, analytic algorithms and other services that require data from the Agro Big Data storage. This is achieved by developing a Data Querying Interface; for example, searching and browsing the datasets for farmers and other users, viewing data dictionary, etc. The following subsection illustrates the design and implementation of the proposed Querying Service.

8.1.1. The Querying Service

The Querying Service is designed as a web service to be invoked over HTTPS to interact with the Agro Big Data storage, as shown in Fig. 5. This service-oriented approach provides the option to expose the server-side functionality to the client application. It enables a transparent (seamless) and easy setup for providing desired functionality to users as well as external services within an authenticated session. The implementation of Querying Service starts with user verification that utilises the identity retrieval method provided by the AgroSupportAnalytics gateway. This feature not only secures the system by authenticating all the incoming requests but is also useful for maintaining logs of user activities. After user authentication, Querying Service initiates a query-building phase. The implementation of the query-building involves i) parsing of parameters provided by the user, ii) selection of appropriate data sets.

8.2. Agro-experts responses against farmers queries or complaints

In this section, we describe the design of user interfaces for the agro-experts responses against farmer queries and complaints sys-



Fig. 4. A snapshot of the AgroSupportAnalytics system.

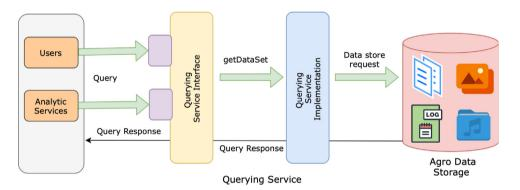


Fig. 5. User and analytic services interaction with the agro data storage.

tem. It contains three major components: the farmer interface, the agro-expert interface and the administrator interface.

8.2.1. Farmer (process flow) interface

To interact with the query and complaint management component farmer needs to register with system if he is a new user or he can enter his login credentials to see the query and complaint management page. The system sends an automated email to the farmers email upon his registration. After registration/login, farmer can see a dashboard, where they can see list of all previous queries or complaints that are submitted. For each query or complaint, a status parameter is available with three possible values, i.e., 'unresolved', 'in-process', or 'resolved'. When a new query or complaint is submitted, its status is set as 'unresolved' by the system. This status can later be changed as 'resolved' by the agroexpert or by the farmer upon the resolution. Whenever the status is changed, the system sends an automated email to the farmer's email regarding the change in the query or complaint status.

In order to raise a new query or complaint, the farmer presses a "New Query or Complaint" button and a new form appears where the farmer enters the title of the query or complaint along with a detailed description in free text. Farmers can also relate their query or complaint with several filters available on the webpage. For example, farmers can add information regarding his area or region and can associate their query or complaint with one of the categories such as profitable crops for a region, irrigation, harvesting procedures and timings, management issues, pest issues, plant diseases, weather/calamity-based issues, etc., as shown in Fig. 4. Farmers also have the option to relate their query with a crop and attach images or audio files related to the issue they are facing. The additional information that the farmer provides will help the supervisor/admin later to assign (mark) them to the appropriate (relevant) agro-expert. After the successful submission, the farmers' dashboard appears with the status of the new query or complaint marked as 'unresolved'. Farmers have the option to click on a query or complaint to view its details and responses made by agro-experts and he can make multiple top-ups on a query or complaint before it gets 'resolved'.

8.2.2. Supervisor/Administrator (process flow) interface

Supervisor controls the overall system and has the option to create, edit and delete the argo-experts. The supervisor can create new argo-experts by adding their credentials and registration/ login information in the system. Upon registration system sends an automated email to the agro-expert.

K. Munir, M. Ghafoor, M. Khafagy et al.

Supervisor can view a list of all farmers and the queries or complaints submitted by them. When a new farmer registers with the system, supervisor receives an automated email. The new queries or complaints can be filtered by selecting the 'unresolved' status. Supervisor can read the new query or complaint and based on the content, assigns it to one of the agro-experts with relevant expertise. Upon assignment, the status of the query or complaint is automatically changed to 'in process' by the system and an email is also sent to agro-expert, notifying them that a new query or complaint has been assigned. Supervisor can see the list of all argo-experts and can also see the list of queries or complaints assigned to each argo-expert. Moreover, supervisor can monitor the performance of every argo-expert based on the number of queries or complaints resolved by them.

8.2.3. Agro-expert (process flow) interface

The Agro-experts can access the system by initially entering the login credentials. After login, agro-expert can see their dashboard, with a list of all queries or complaints assigned to them. The new queries or complaints can be filtered by clicking the 'unresolved' status. Agro-expert can click the query or complaint to study its content and view the provided images/audio files and then can submit the response by adding a solution or a comment or a question to ask farmer to elaborate the problem further. Based on the response, agro-expert can change the status of the query or complaint to 'resolved' or can leave it as 'in process'. Agro-experts receive a system generated automated email for each query or complaint assigned to them or when status of a query or complaint is changed. Agro-experts can also visualize their performance based on the number of queries or complaints they resolved.

9. Discussion and conclusions

Agriculture in developing countries contributes a big portion to national GDP, but there is a lack of effective support for farmers to adopt suitable agricultural practices through technology advancements. Farmers usually require timely advice and suggestions on crop patterns, diseases and prevention actions to tackle emerging situations. However, the development of a reliable, scalable, realtime responsive system that is available 24/7 and fulfills the information requirements and support of farmers is still an open issue, especially in large agricultural countries like Egypt.

The agri-culture sector's data can be historical as well as processes related. Processing and analysing these massive amounts of data is challenging and involves a number of critical decisions such as selection of data storage depending on the nature and modalities of data involved. The large amounts of data being collected in the agriculture sector is expected to have an impact not only on smart farming but will also improve the decision-making capabilities of the farmers and government. The future of agriculture undoubtedly seems to lie in embarking on big data technologies and smart farming. Moreover, integration of concepts like Data Force Analytics and by providing a series of training to the system users, the whole process can be speed up overtime. Consequently, farmers will be able to directly interact with such systems for their queries without interacting with human resources.

To make a progress towards few of these challenges, the architecture of AgroSupportAnalytics has been developed. This has enabled building a support system that facilitates the provision of timely advice and relevant predictions to farmers. This, operational currently, will ensure a reduction and mitigation of significant negative effects of many serious challenges and threats facing the farming community and hence the agriculture sector in Egypt. The support provided will be more consistent, timely, reliable, and at easy reach, not only for 'research centres' but also for the 'agricultural associations,' with minimal training and resources needed.

The developed architecture of AgroSupportAnalytics has been designed on the basis of the following non-functional requirements.

Scalability ' The AgroSupportAnalytics has several separated components in the architecture that allows easy scalability by upgrading one or more of those individual components. As an example, if the number of farmers/users/clients grows that may require splitting the Web Service by adding new capacity to deal with the client demand which means more Web Servers on the Information and Analysis Services Layer.

Resilience and Redundancy 'The architecture of AgroSupportAnalytics is resilient as the critical components can be split in tiers that are clustered and geographically split to ensure failover, hence a more resilient system.

Maintenance flexibility – As with the case of scalability, having distinct tiers allows pin pointed maintenance actions that do not produce collateral unwanted effects. This means that maintenance scheduling has fewer dependencies from 3rd party components.

Developer Friendly Environment ' Having the several coding layers split by distinct tiers allows developers to focus on their individual task without having to share resources or bear in mind collateral potential impacts in each other's tasks/domains. This is the type of architecture that also empowers frameworks and programming cultures like that of Agile development methodologies.

The prototype system is being operational currently and undergoing a process of outreach campaign to ensure sufficient stakeholder awareness of the services and capabilities it provides. A few snapshots of the AgroSupportAnalytics system is shown as Fig. 4. A transition stage is expected to follow in the near future whereby both farmers and agricultural experts will be using the system for their usual query-response activities. That is, besides the efficiency and effectiveness in dealing with farmers' enquiries, the presented system can provide a sustainable and near real-time advice to the large sector of farmers in Egypt, that is besides vitally needed insights and projections of future events, relevant to their decision and action making. Currently, the AgroSupportAnalytics system doesn't directly cater for IoT integration and analytics, which can also be an interesting future direction.

Acknowledgement

This work has been supported by a Newton Institutional Links grant, ID 347762518, under the Newton-Mosharafa Fund ID 30812 partnership. The grant is funded by the UK Department for Business, Energy and Industrial Strategy and Science and Technology Development Fund (STDF) and delivered by the British Council. For further information, please visit *www.newtonfund.ac. uk.*

Declaration of Competing Interest

The authors declare that they have no known competing financial interests or personal relationships that could have appeared to influence the work reported in this paper.

References

- [1] Agriculture G. Agriculture at a Crossroads, URL: https:// www.globalagriculture.org/report-topics/ industrial-agriculture-and-smallscale-farming.html, accessed: August 17, 2020; 2018.
- [2] Ngo VM, Le-Khac N-A, Kechadi M-T. Data warehouse and decision support on integrated crop big data. arXiv preprint arXiv:2003.04470.
- [3] Bacco M, Barsocchi P, Ferro E, Gotta A, Ruggeri M. The digitisation of agriculture: a survey of research activities on smart farming. Array 2019;3:100009.

K. Munir, M. Ghafoor, M. Khafagy et al.

- [4] Patel N, Chittamuru D, Jain A, Dave P, Parikh TS. Avaaj otalo: a field study of an interactive voice forum for small farmers in rural india. In: Proceedings of the SIGCHI conference on human factors in computing systems. p. 733–42.
- [5] Medhi-Thies I, Ferreira P, Gupta N, O'Neill J, Cutrell E. KrishiPustak: a social networking system for low-literate farmers. In: Proceedings of the 18th ACM conference on computer supported cooperative work & social computing. p. 1670–81.
- [6] Riaz W, Durrani H, Shahid S, Raza AA. Ict intervention for agriculture development: Designing an ivr system for farmers in pakistan. In: Proceedings of the ninth international conference on information and communication technologies and development. p. 1–5.
- [7] KCC. Ministry of Agriculture Govt of India, Kisan Call Centre. URL: https://dackkms.gov.in/account/Login.aspx, accessed: August 07, 2020; 2004...
- [8] Jain M, Kumar P, Bhansali I, Liao QV, Truong K, Patel S. FarmChat: A Conversational Agent to Answer Farmer Queries, Proceedings of the ACM on Interactive, Mobile, Wearable Ubiquit Technol 2018;2(4):1–22.
- [9] Plecher H. Egypt: Distribution of gross domestic product (GDP) across economic sectors from 2009 to 2019. URL: https://www.statista.com/ statistics/377309/, accessed: August 07, 2020; 2020.
- [10] Stöckle CO, Donatelli M, Nelson R. CropSyst, a cropping systems simulation model. Eur J Agron 2003;18(3–4):289–307.
- [11] Abedinpour M, Sarangi A, Rajput T, Singh M, Pathak H, Ahmad T. Performance evaluation of AquaCrop model for maize crop in a semi-arid environment. Agric Water Manage 2012;110:55–66.
- [12] García-Vila M, Fereres E. Combining the simulation crop model AquaCrop with an economic model for the optimization of irrigation management at farm level. Eur J Agron 2012;36(1):21–31.
- [13] Paredes P, Rodrigues G, Alves I, Pereira L. Partitioning evapotranspiration, yield prediction and economic returns of maize under various irrigation management strategies. Agric Water Manage 2014;135:27–39.
- [14] Ghosh S, Bell DM, Clark JS, Gelfand AE, Flikkema PG. Process modeling for soil moisture using sensor network data. Statist Methodol 2014;17:99–112.
- [15] Giusti E, Marsili-Libelli S. A Fuzzy Decision Support System for irrigation and water conservation in agriculture. Environ Model Softw 2015;63:73–86.
- [16] Perini A, Susi A. Developing a decision support system for integrated production in agriculture. Environ Model Softw 2004;19(9):821–9.
- [17] Xu L, Liang N, Gao Q. An integrated approach for agricultural ecosystem management. IEEE Trans Syst Man Cybern Part C (Appl Rev) 2008;38 (4):590–9.
- [18] Kurlavičius A. Sustainable agricultural development: Knowledge-based decision support. Technol Econ Develop Econ 2009;15(2):294–309.
- [19] Antonopoulou E, Karetsos S, Maliappis M, Sideridis A. Web and mobile technologies in a prototype DSS for major field crops. Comput Electron Agric 2010;70(2):292–301.
- [20] Kaloxylos A, Eigenmann R, Teye F, Politopoulou Z, Wolfert S, Shrank C, Dillinger M, Lampropoulou I, Antoniou E, Pesonen L, et al. Farm management systems and the Future Internet era. Comput Electron Agric 2012;89:130–44.
- [21] Kaloxylos A, Groumas A, Sarris V, Katsikas L, Magdalinos P, Antoniou E, Politopoulou Z, Wolfert S, Brewster C, Eigenmann R, et al. A cloud-based Farm Management System: architecture and implementation. Comput Electron Agric 2014;100:168–79.
- [22] Fountas S, Carli G, Sørensen CG, Tsiropoulos Z, Cavalaris C, Vatsanidou A, Liakos B, Canavari M, Wiebensohn J, Tisserye B. Farm management information systems: Current situation and future perspectives. Comput Electron Agric 2015;115:40–50.
- [23] Tayyebi A, Meehan TD, Dischler J, Radloff G, Ferris M, Gratton C. SmartScape: A web-based decision support system for assessing the tradeoffs among

multiple ecosystem services under crop-change scenarios. Comput Electron Agric 2016;121:108–21.

- [24] Tan L. Cloud-based decision support and automation for precision agriculture in orchards. IFAC-PapersOnLine 2016;49(16):330–5.
- [25] Fan W, Bifet A. Mining big data: Current status, and forecast to the future. ACM SIGKDD Explorat Newslett 2014;16:1–5.
- [26] Eagle N, Greene K. Reality Mining: Using Big Data to Engineer a Better World. MIT Press, ISBN 9780262027687; 2014.
- [27] Mayer-Schönberger V, Cukier K. Big data: a revolution that will transform how we live, work, and think, 2013.
- [28] Convertino G, Echenique A. Self-service data preparation and analysis by business users: new needs, skills, and tools, 2017. doi: <u>https://doi.org/10.1145/ 3027063.3053359</u>.
- [29] Passlick J, Guhr N, Lebek B, Breitner MH. Encouraging the use of self-service business intelligence – an examination of employee-related influencing factors. J Decis Syst 2020;29(1):1–26. ISSN 1246-0125, doi: 10.1080/ 12460125.2020.1739884, URL: 10.1080/12460125.2020.1739884.
- [30] Fernández P, Santana JM, Ortega S, Trujillo A, Suárez JP, Santana JA, et al. Webbased GIS through a big data open source computer architecture for real time monitoring sensors of a seaport, the rise of big spatial data. Springer International Publishing. p. 41–53, ISBN 978-3-319-45123-7.
- [31] Keenan P. Changes in DSS disciplines in the Web of Science. J Decis Syst 2016;25(sup1):542–9, ISSN 1246-0125, doi: 10.1080/12460125.2016. 1187408, URL:https://doi.org/10.1080/12460125.2016.1187408.
- [32] Rossiter DG. A theoretical framework for land evaluation. Geoderma 1996;72 (3-4):165-90. ISSN 0016-7061.
- [33] Keenan PB, Jankowski P. Spatial decision support systems: three decades on, decision support systems 2019;116:64–76, ISSN 0167-9236, doi: 10.1016/j. dss.2018.10.010.
- [34] De la Rosa D, Mayol F, Diaz-Pereira E, Fernandez M, de la Rosa D. A land evaluation decision support system (MicroLEIS DSS) for agricultural soil protection: With special reference to the Mediterranean region. Environ Model Softw 2004;19(10):929–42, ISSN 1364-8152, doi: 10.1016/j. envsoft.2003.10.006.
- [35] Arif S, Suriamihardja D, Baja S, Zubair H. A spatial decision support system for agricultural land management in Maros Region, Indonesia. Int J Inf Eng Appl 5 (7).
- [36] Liu L, özsu MT, editors. Multi-Tier Architecture. Springer, US; Boston, MA; 2009. p. 1862–5, ISBN 978-0-387-39940-9, doi: 10.1007/978-0-387-39940-9652.
- [37] Fowler M. Patterns of enterprise application architecture. Addison-Wesley Longman Publishing Co., Inc, USA, ISBN 0321127420; 2002..
- [38] Grozev N, Buyya R. Multi-cloud provisioning and load distribution for threetier applications. ACM Trans Auton Adapt Syst 9(3), ISSN 1556-4665, doi: 10.1145/2662112.
- [39] Lin L, Yang W, Lin J. A layer-based method for rapid software development. Comput Math Appl 2012;64(5):1364-75, ISSN 0898-1221, doi: 10.1016/ j.camwa.2012.03.082, advanced Technologies in Computer, Consumer and Control.
- [40] Richards M. Software architecture patterns. O'Reilly Media Inc, ISBN 9781491925409; 2015.
- [41] Aarsten A, Brugali D. Patterns for three-tier client/server applications.
- [42] Buschmann F, Meunier R, Rohnert H, Sommerlad P, Stal M. Pattern-oriented software architecture - Volume 1: A system of patterns, Wiley Publishing, ISBN 0471958697; 1996.