'Knowledge is Power': A Mixed Methods Study Exploring Adult Audience Preferences for Engagement and Learning Formats over Three Years of a Health Science Festival.

Laura Fogg-Rogers^{1,2}; Jacquie L Bay^{3,4}; Hannah Burgess³; Suzanne C Purdy².

1 Science Communication Unit, University of the West of England, UK.

2 Centre for Brain Research, The University of Auckland, NZ.

3 Liggins Institute, The University of Auckland, NZ.

4 Gravida, National Centre for Growth and Development, NZ

Corresponding author:

Laura Fogg-Rogers

Science Communication Unit, University of the West of England, UK.

Coldharbour Lane, Frenchay, Bristol. BS16 1QY.

+44 117 328 7602

Email: laura.foggrogers@uwe.ac.uk

Authors:

Jacquie L Bay Liggins Institute, University of Auckland, Private Bag 92019, Auckland, New Zealand. j.bay@auckland.ac.nz +64 9 923 4282 Hannah Burgess Liggins Institute, University of Auckland, Private Bag 92019, Auckland, New Zealand hbur042@aucklanduni.ac.nz Suzanne C Purdy Centre for Brain Research, University of Auckland, Private Bag 92019, Auckland, New Zealand sc.purdy@auckland.ac.nz

+64 (0) 9 923 2073

Abstract

Science festivals enable scientists to engage with publics, but format design reflecting different engagement models is contested. This study gathered mixed methods data over three years (2011-2013) from on-site surveys (N = 661) of a health science festival, exploring audience preferences for dissemination or dialogue formats (lectures, discussions, community expo, lab experiments and day out). Irrespective of time, age group or gender, lectures were significantly ranked the main attraction (76.8%); most highly attended (89.1%); and most useful format (83.8%). Thematic analysis revealed five themes exploring non-formal learning motivations for audiences, highlighting knowledge/understanding acquisition is perceived as empowering greater health literacy.

Running Head

Knowledge is power: adult audience preferences for science festival formats

Key Words

Science festival, informal science education, public engagement, lectures, health literacy.

Introduction

Science festivals are growing in popularity as a means for the public to access topical scientific and health issues and interact with researchers. It has been argued that festivals offer a unique environment for science communication, providing multiple levels of engagement where audiences can choose how much and when they interact with science and scientists (Jensen & Buckley, 2012). Science festivals therefore offer an interesting and relevant environment to elucidate audience preferences for engagement, as they feature a breadth of formats offering a range of engagement and learning styles. This article set out to explore these format preferences, within the contexts of informal science education, health communication, and public engagement.

Science Festival Environments

The term 'science festival' is broad, encompassing university open days, city-wide events, national campaigns, and international awareness weeks (Nolin, Bragesjö, & Kasperowski, 2006). Festivals in general are cohesive as time-bound themed public celebrations (Getz, 2010), and more specifically, science festivals aim to bring 'public audiences and scientific concepts together' (Bultitude, McDonald, & Custead, 2011 p167). The science festival movement is growing internationally, with 94 festivals identified worldwide in 2008 (Bultitude et al., 2011), and subsequently 34 identified in the United Kingdom (UK) alone in 2014 (British Interactive Group, 2014). An Ipsos MORI poll of the British public identified science festivals as being part of a wide range of cultural activities, with 3% of those surveyed having been to a science festival in the past year (Ipsos MORI, 2014). This translates to larger science festivals attracting tens of thousands of visitors, with an estimated 19,000 unique visits to the British Science Festival in 2013 (Newcastle University and the British Science Association, 2014).

Increasingly, festivals are utilised by scientists to disseminate research findings and encourage public dialogue, and indeed, are cited in the UK as a key way to start engagement with the public (National Coordinating Centre for Public Engagement, 2014a; Wellcome Trust, 2014). This is in parallel with international funding and policy requirements driving public engagement and impact from research (Ministry of Business Innovation and Employment, 2014; Palmer & Schibeci, 2012; Research Councils UK, 2010). The informal environment of festivals tends to attract multi-generational audiences, necessitating a mix of communication aims and methods (Grant, 2004). As such, varying engagement formats may be employed to enable communication and connection

with audiences, including lectures, hands-on science exhibits, interactive demonstrations, discussions, debates, performances, and information stands (Fikus, 2005).

Theoretically, this informal environment should enable a variety of science communication, learning, and engagement practices to coincide (Holliman, Collins, Jensen, & Taylor, 2009). However, festivals and other live science events have been criticised for relying on traditional one-way science communication techniques such as lectures (Riise, 2008), and urged to include more dialogic-style formats (House of Lords Select Committee on Science and Technology, 2000; Office of Science and Technology, 2004). Lectures are one of the oldest formats for science communication, famously utilised by Michael Faraday in his Royal Institution Christmas Lectures (Royal Institution, 2014). However, lecture dissemination has come to be associated with didactic pedagogy and the deficit model of the 'Public Understanding of Science' (PUS) movement (Bauer, 2009).

This 'grand narrative' of science communication (Trench, 2008), indicates that top-down, packaged communication of scientific information does not work, particularly in countries like the UK which have experienced media furores around issues such as Bovine Spongiform Encephalopathy (BSE) and Genetic Modification of foods, and the resulting damage to public trust in science (Wynne, 2006). Instead, the 'buzzword' of 'Public Engagement with Science' (PES) (Bensaude Vincent, 2014) has become commonplace to indicate 'publicly engaged science' aiming to open up science and its governance (Stilgoe, Lock, & Wilsdon, 2014). Engagement is defined as ''a two-way process, involving interaction and listening, with the goal of generating mutual benefit" (National Coordinating Centre for Public Engagement, 2014b). It is notable that scientists applying to take part in science festivals in the UK are now mainly encouraged to develop hands-on activities enabling two-way dialogue and interaction with the public (Bristol Food Connections, 2014; Festival of Nature, 2014; University of the West of England, 2014; Wellcome Trust, 2014).

It has been argued that this narrow two-way singular interaction view of PES does not reflect: 1) the aims of many scientists taking part in engagement activities, that is to inspire, raise awareness, and improve public knowledge (Besley, Oh, & Nisbet, 2013), or 2) the drive to evaluate effectiveness of engagement activities for learning (Trench, 2008). In a survey of EU science communication events, the most widely shared objective of science festivals was to 'raise public awareness of science' (Fikus, 2005), a goal shared beyond the EU context (NZ International Science Festival, 2014; Singapore Science Festival, 2014; USA Science & Engineering Festival, 2014; World Science Festival, 2014). Indeed, evaluations of science festivals have found that visitors' self-reported benefits of attendance are related to learning about scientific information and an increased interest in science (Grant, 2004; Newcastle University and the British Science Association, 2014). This was reinforced Fogg-Rogers *et al.* 2015 Knowledge is power: adult audience preferences for science festival formats

by published research from the Cambridge Science Festival, which indicated that participants were motivated by creating interest in new topics of science, by being informed, enthused, and educated (Jensen & Buckley, 2012). The current research sought to explore audience preferences for engagement styles at science festivals in the light of this literature. Whilst there is much research describing the aims of scientists taking part in communication or public engagement activities, colloquially described as 'deficit' versus 'dialogue'; there is little research exploring which style audiences may actually prefer. Experts in science communication agree that audience awareness should be the prime concern for scientists taking part in communication efforts (Bray, France, & Gilbert, 2011), which correlates with the 'Context Model', where scientists need to consider what people want to know in their particular circumstances (Weigold, 2001). While PES interactivity may act as an overarching goal for science in society, it stands that sometimes audience needs may correlate more closely with PUS knowledge acquisition. Science festivals were chosen as the environment to explore this continuum, as they offer many concurrent format choices, with no value judgments implied to the audience. It is therefore worth defining typologies of engagement and learning, before describing how these are considered within the science festival under question.

Engagement and Learning in Informal Environments

Engagement. Engagement mechanisms were classified by Rowe and Frewer (2005) according to the flow of information between sponsors (scientists) and participants (publics). Public communication involves one-way transmission from scientists to publics, which is exemplified by lectures or the traditional media. Public consultation involves scientists receiving information from the public, such as in a dialogue debate or a public survey. Public participation is a transactional two-way process, whereby publics are actively involved and cocreating knowledge with scientists.

Irwin (2008) defines another way of organising public engagement by classifying different styles according to orders of thinking and interaction. First order public engagement involves promoting awareness, interest, and learning; whereby scientists invite publics to learn more about their perspectives without themselves finding out more about public perspectives. Second order public engagement is dialogic, where information is exchanged and both scientists and publics are assumed to have valuable knowledge to offer. Third order public engagement involves communication between multiple stakeholders in a wider socio-cultural context, exploring how science can do the most good for society.

Engagement in the context of informal science education takes on a different connotation as it indicates interest in an activity. Informal science educators aim to encourage public engagement as an 'integral part of participation in or learning about science, or as a stepping stone to further participation or learning' (McCallie et al., 2009 p20).

Learning. Learning is defined as the 'the acquisition of knowledge or skills through experience, study, or by being taught' (Oxford Dictionaries, 2014). Learning is most commonly associated with formal learning environments such as schools and universities; however, informal environments also provide opportunities for learning, with 80% of children's time spent out of school (Bell, Lewenstein, Shouse, & Feder, 2009), and nearly half of adult science understanding deriving from learning in leisure time (Falk, Storksdieck, & Dierking, 2007). Informal learning occurs when knowledge is obtained naturally through experiential, tacit and participatory means with no learning outcomes defined; this is 'never intentional from the learner's standpoint' (Organisation for Economic Cooperation and Development, 2014). Within the field of science communication, informal science learning is a broad term which encompasses "activities taking place outside the formal education system that seek to raise awareness of, and interest and engagement with, science and other STEM subjects" (Wellcome Trust, 2012b p11). The definition is taken to refer to both learning outside of school, and adult lifelong learning. However, the term 'informal learning' tends to be used inter-changeably, or in place of, the more accurate term 'non-formal learning'. Here, intentional learning (from the learner's standpoint) takes place in a non-formal manner, for example without curricula or accreditation (Eshach, 2007). While the learner's intention can be debated, evidence suggests that informal science providers do intend people to learn from their activities; mainly using a social constructivist framework whereby meaning is constructed through deliberation and discussion with others (Wellcome Trust, 2012a).

Scientific literacy. Scientific literacy is the broad concept of an individual's ability to use and process scientific knowledge, in order to make informed decisions through scientific thinking (Liu, 2009). More broadly, it has also been linked with the ability to participate in science-related issues and activities throughout life as scientifically literate citizens (Crowell & Schunn, 2014). Scientific literacy has been subject to controversy, as it has been linked to the concept of an overall public 'deficit' of knowledge and attitudes which need to be rectified through science communication in the PUS movement (Bauer, 2009). However, scientific literacy is broadly accepted in formal education as a means to measure and quantify understanding and attitudes of and about science gained through scientific curricula, such as through the Programme for International Student Assessment (OECD, 2006).

Fogg-Rogers et al. 2015 Knowledge is power: adult audience preferences for science festival formats

6

As with public engagement, scientific literacy is conceptualised very differently by varied interest groups (Laugksch, 2000). The theory most in alignment with typologies of public engagement appears to be that of Shamos (1995), whereby cultural scientific literacy is the simplest form, implying passive understanding of scientific lexicon and knowledge. Functional scientific literacy is more active, where the holder can converse meaningfully with scientific evidence as available to the public and make use of understanding of science in decision-making within their life-context. It could be argued that 'true scientific literacy' implies an expert status, with understanding of theories and the process of scientific enterprise; however the key point of this discussion is around the development of scientific literacy for critical citizenship.

Health literacy. Related to this concept is health literacy, representing the motivation and ability of individuals to gain access to, understand and use information in ways that promote and maintain good health (Frisch, Camerini, Diviani, & Schulz, 2012). Again, health literacy is conceived as existing on a continuum (Nutbeam, 2000), whereby functional health literacy is concerned with basic understanding of healthcare and choices. Interactive health literacy occurs when individuals or groups can question and engage with health choices; while critical health literacy refers to individuals or groups informing and influencing healthcare interventions and policies (Sykes, Wills, Rowlands, & Popple, 2013).

People with low health literacy have greater risk of limited access to care and poorer health outcomes (Berkman, Sheridan, Donahue, Halpern, & Crotty, 2011). Conversely, health communication efforts focus on increasing health literacy as a personal and community asset (Nutbeam, 2008), which can reduce health inequalities (Pleasant & Kuruvilla, 2008). Measures of health literacy include health knowledge, attitudes, motivation, selfefficacy and behavioural intentions (Bandura, 2004; Nutbeam, 2000). Therefore, whilst scientific literacy is a controversial concept, improved health literacy is seen as a goal of many health communication efforts (Bay et al., 2012; Ishikawa & Kiuchi, 2010).

Brain Day Auckland

To explore the dichotomy between PES interactivity and PUS knowledge acquisition this study focussed on a health science festival in New Zealand (NZ), called Brain Day Auckland (Centre for Brain Research, 2012b). The field of neuroscience is a popular topic for engagement activities (Devonshire & Hathway, 2014; Sperduti, Crivellaro, Rossi, & Bondioli, 2012; Zardetto-Smith, Mu, Phelps, Houtz, & Royeen, 2002) as it has been argued that studying the brain can tell us much about ourselves, including our personality, emotions, creativity, and intelligence (Dowie & Nicholson, 2011; Illes et al., 2010). While recent research indicates that these efforts are

Fogg-Rogers et al. 2015 Knowledge is power: adult audience preferences for science festival formats

7

not permeating the public consciousness (O'Connor & Joffe, 2014), brain research is still an attractive and broad topic for science communication efforts.

Brain Day Auckland is one of six nationwide events coordinated by the Neurological Foundation of New Zealand as part of Brain Awareness Week, an international effort to raise awareness of brain research (Frantz, McNerney, & Spitzer, 2009). Over 82 countries are involved, however, events in NZ attract the largest single audiences in the world (Neurological Foundation of New Zealand, 2013). Brain Day Auckland was established in 2004 as a laboratory open house, and expanded to a more diverse science festival format in 2010, with the establishment of the Centre for Brain Research (CBR) at The University of Auckland. The event aims to communicate information about brain health and disease along with current neuroscience research, while also engaging publics in the ongoing research process. The free one-day festival is held on a Saturday daytime in a University conferencing venue, and is advertised widely in local media (radio and newspaper), online and via community group networks. The event is staffed by volunteer neuroscience researchers and students who interact freely with the estimated 3000 members of the public.

Similar to other festival formats described in the literature (Bultitude et al., 2011), the event attracts a multigenerational audience and features a variety of activities including (Centre for Brain Research, 2012a):

- Eight hands-on science demonstrations
- Five children's activity stalls
- Two music/art showcases
- A feedback message station
- Community expo featuring approximately 40 community groups
- Opportunities for subsequent public involvement (Advisory Boards and Research Volunteer Register).

Two-thirds of the programming is dedicated to talks with scientists, including 6-12 traditional didactic lectures (e.g. 'Brain chatter: brain cell communication in learning, health and disease') and six dialogue discussions with community/scientist experts (e.g. 'Preventing and recovering from a stroke') (Centre for Brain Research, 2012a). The lectures have enormous capacities, with two 500-seat lecture theatres employed for each lecture, resulting in some popular lectures attracting up to 1000 audience members. The lectures feature 20 minutes of traditional expert dissemination, with one person discussing a topic in depth. No demonstrations are included but 20 minutes of audience question time is facilitated by a chairperson. The discussions are held in smaller capacity rooms, with two 300 seat theatres employed – these tended not to reach capacity. The discussions aim for a more dialogic style of science communication, with 20 minutes for four panel members to outline their Fogg-Rogers *et al.* 2015 Knowledge is power: adult audience preferences for science festival formats

perspective, and then a further 30 minutes for audience discussion and engagement on the topic. Other formats focussed on interactivity, fun, and engagement as their priorities.

Figure 1 summarises the Brain Day formats and their suggested alignment with models of engagement (Irwin, 2008; Rowe & Frewer, 2005) and health literacy (Nutbeam, 2000). It is not suggested that audiences/publics will systematically flow through each stage of engagement, as it is understood that science festivals are flowing and diverse by nature. However, as people engage in different aspects of the festival, potential for development of health literacy within the context of the brain and neurodegenerative diseases is offered. This diagram is useful to highlight the styles of engagement employed at the science festival in question and how we might expect audiences to interact with the various formats.

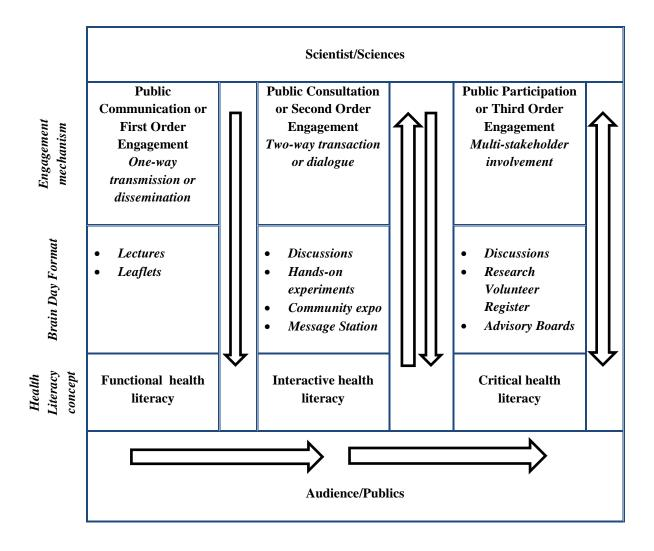


Figure 1: Diagram detailing Brain Day Auckland engagement formats, information flow, and relation to health literacy concepts (models adapted from Irwin, 2008; Nutbeam, 2000; Rowe & Frewer, 2005).

Research Question

"What formats do audiences at a science festival prefer and why?" This research used a pragmatic correlational model to explore the central research question. It is set in a social constructivist framework to help align various models of public engagement and learning from the perspective of the audience.

Method

Study Design

In order to observe audience preferences over time, data was gathered from a cross-sectional sample of participants at the annual science festival at three different time points, during Brain Day Auckland in 2011, 2012, and 2013. A mixed methods questionnaire was designed to answer the research question (Denscombe, 2010a), enabling triangulation of quantitative data on audience characteristics and preferences, along with qualitative data on audience motivations. Preference was measured through questions about attendance, perceived attractiveness and perceived usefulness. Ethics consent was given by the University of Auckland Human Participants Ethics Committee (reference 2011/034).

A team of trained postgraduate neuroscientist volunteers offered the written questionnaire to people entering each annual Brain Day; participants were able to take part in their own time and return the questionnaire anonymously to drop-boxes on the day. To increase the return rate, all returned questionnaires were eligible to enter a prize draw for an iPad, via a separate tear-off name-slip. People with disabilities with limited ability to read or write, or people under the age of 16, were invited to ask a caregiver (e.g. a family member) to help them consent and take part.

Study Measures

The questionnaire wording was piloted in 2011 and refined for use in 2012 and 2013. Event feedback was obtained through Rank List questions regarding the five main formats of the day:

- Lectures
- Discussions
- Community Expo information
- Hands-on laboratory experiments
- General good day out (music, art, and atmosphere)

The formats were ranked in terms of attraction, attendance and perceived usefulness. Likert Scales were used to assess agreement with statements about the festival formats. Open questions explored participants' views on the attraction and perceived usefulness of the various formats. A demographic section collected data on the participants' age, gender, ethnicity and education level (based on standard NZ census categories).

Data Analysis

Quantitative data from each annual cross-sectional cohort were cleaned and summarised in Microsoft Excel (v.2010); missing values were coded as 99 for analysis. Descriptive statistics and non-parametric tests were conducted in IBM SPSS Statistics v.20 (IBM Corp., 2011). Where people only rated their number one choice in the rank list questions, the missing values were coded as 6 (lower than 5), as it was deemed this was meaningful information about their overall choice. Where people rated their choices equally, all counted towards their number one choice. Rank list questions were analysed according to the percentage of participants (per year) who rated the format at each level of preference. The usefulness percentage was determined from the number of people who actually attended each event rather than the overall cohort total.

To explore differences between the three annual cohorts, the 95% confidence intervals for each rating per year were compared, along with appropriate statistical tests. If there was no significant difference, the annual cohorts were averaged (mean) to create one overall sample response for each question. The averaged responses (giving a larger *N* number for statistical power) were then further analysed using descriptive statistics, and non-parametric Kruskall-Wallis, Wilcoxon-Signed Ranks, Cross Tabulation, Multinomial Regression, Spearman Correlation, and parametric Pearson Correlation tests to explore differences between audience characteristics and their format preferences.

The interpretation and analysis of the open response questions followed the General Inductive Approach to thematic analysis (Thomas, 2006). The text was read several times to ensure familiarity and then codes were identified and named using QSR International NVivo v.9 software (QSR International Pty Ltd, 2010). Rigour was improved through constant comparison enabling organisation into themes, followed by three researchers independently cross-checking codes for consistency. Qualitative responses were triangulated with quantitative data to further explore preferences for festival formats.

Results

Sample Characteristics

The total sample over three years consisted of 661 completed questionnaires, with a mean cohort of 220.3 (*SD* = 24.6) per year. While this is a large sample size, the annual response rate was only around 7% of the estimated total attendance of 3000 per year; which is comparable to other response rates at busy public events. Cross-Tabulation statistical testing and 95% confidence intervals indicated there were no significant differences between the cohorts (Gender X^2 (2, N = 642) = 3.0, p = .22; Ethnicity X^2 (10, N = 631) = 11.0, p = .36; Education X^2 (2, N = 407) = 4.8; p = .09; Age group X^2 (8, N = 599) = 11.4, p = .18). As such, the three cohorts were combined to give one overall sample for demographic characteristics.

The overall sample was female dominated (66.4%) and had a high proportion of people who had completed postgraduate studies (42.3%); the percentage of people who had completed undergraduate education or a trade certificate (25.2%) was similar to those who had no formal education post-secondary school (26.6%). The sample showed a broad spread of all ages ranging from 7 to 87 years, but the dominant age category (25.5%) included adults aged 50-64 years with a mean age of 48.5 years (SD = 19.3) (Figure 2). A Spearman correlation indicated that age and education level were strongly positively correlated r(599) = .19, p < .001, indicating that people with high school qualifications or undergraduate degrees were also the youngest members of the sample. The majority of participants were of NZ European descent (64.1%) or Asian (11.2%) with a very low representation of Māori (1.9%) and Pacific Islanders (1.7%) compared to population averages (74% NZ European, 12% Asian, 15% Māori, 7% Pacific Islander, (Statistics New Zealand, 2013)). The majority of participants (69.1%) identified themselves as neurologically healthy; while 12.0% identified themselves as having a neurological condition, with a further 14.1% caring for someone with a condition. Within the NZ population it has been stated that 20% of New Zealanders will experience a brain disease in their lifetime (Neurological Foundation of New Zealand, 2012); this reflects the 26% of participants experiencing (living with or caring for) a brain disease in the sample.

It is difficult to state whether this sample is reflective of the overall Brain Day audience, as no empirical data exists to classify overall audience members at this free, open event. However, allowing for potential sampling bias, it was felt the overall make-up of the sample broadly reflected the audiences seen at Brain Day Auckland.

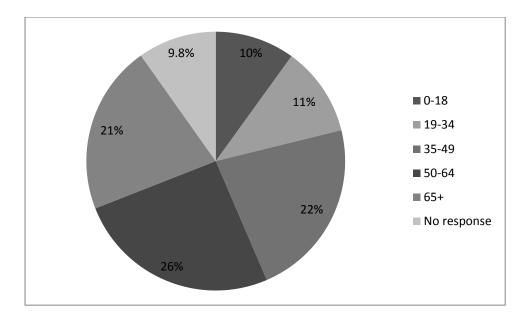


Figure 2: A pie chart indicating the age breakdown of sampled audience members at Brain Day Auckland.

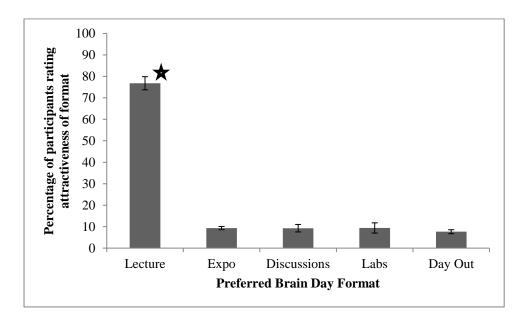
Attraction to Brain Day

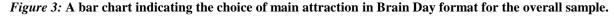
When asked to rank the formats of Brain Day in order of their attraction, over three-quarters of participants in each annual cohort ranked lectures as the main reason they attended the science festival (see Table 1). A Kruskall-Wallis test and 95% confidence intervals confirmed there was no significant difference in the range of ranks for each annual cohort χ^2 (2, N = 660) = 2.6, p = .28, indicating the ratings were consistent over time. A Wilcoxon-Signed Ranks test confirmed that in every year, all formats were rated significantly lower than lectures Z = 11.3, p < .001, as seen in Figure 3. However, a Wilcoxon-Signed Ranks test indicated there was a significant difference in how the second choices were ranked over time (expo χ^2 (2, N = 660) = 7.8, p = .02, discussions χ^2 (2, N = 660) = 17.6, p < .001, labs χ^2 (2, N = 660) = 9.4, p = .01); in 2011 and 2012 the community expo was the second top ranked choice (M = 26.4%, 95% CI [19.7-33.2]), while in 2013 it was discussions (M = 30.7%, 95% CI [24.2-37.3]), as seen in Figure 4.

While there were annual differences in second choice attractions, the primary choice of lectures each year was consistently high. As such, the annual cohorts were combined into one overall sample, with a mean percentage of 76.8% (95% CI [73.5-79.9]) of people ranking lectures as their number one attraction, as seen in Figure 2. The sample was explored further with Multinomial Regression to look for statistical differences in demographic preferences. There was no significant difference between how men or women ranked their main attraction (lectures) (Wald $\chi^2(1) = .93$, p = .34). There were also no significant differences between how the 19-34 age group (Wald $\chi^2(1) = .75$, p = .39) and the 50-64 age group (Wald $\chi^2(1) = .04$, p = .84) ranked their main Fogg-Rogers *et al.* 2015 Knowledge is power: adult audience preferences for science festival formats

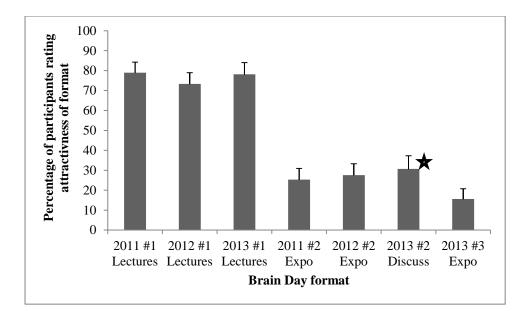
attraction (lectures) compared to the 65+ age group. However, the 0-18 age group (Wald $\chi^2(1) = 17.6$, p < .001) and the 35-49 age group (Wald $\chi^2(1) = 10.8$, p < .001) ranked their attractions significantly differently to the 65+ year group. Cross Tabulations indicated that while the main attraction for these age groups was still lectures, lab experiments were the second choice for the 0-18 and 35-49 age groups and the community expo was the least preferred choice for 0-18 year olds. The main attraction for each age group can be seen in Figure 5.

There were no significant differences across ethnic groups (Wald $\chi^2(1) = .32$, p = .57), however this data is inconclusive for Māori and Pacific Peoples groups as the *N* values were so small. The sample comparison for education only included data from the 2012 and 2013 cohorts as this demographic question was not asked in 2011. This indicated that there were no significant differences between how high school leavers (Wald $\chi^2(1) =$.07, p = .79) and participants with undergraduate degrees (Wald $\chi^2(1) = 1.9$, p = .17) rated their main attraction, compared to participants with postgraduate degrees. While the percentage of high school leavers (M = 64.2%) preferring lectures tended to be lower than postgraduates (M = 69.7%), this was still their main choice.





Note: * *indicates lectures were rated significantly higher than all other formats* Z = 11.3, p < .001.





Note: There was no significant difference in how lectures were rated over time χ^2 (2, N = 660) = 2.6, p = .28. In 2013 discussions were rated significantly higher than other formats as a second choice (*), as opposed to the community expo in other years χ^2 (2, N = 660) = 17.6, p < .001.

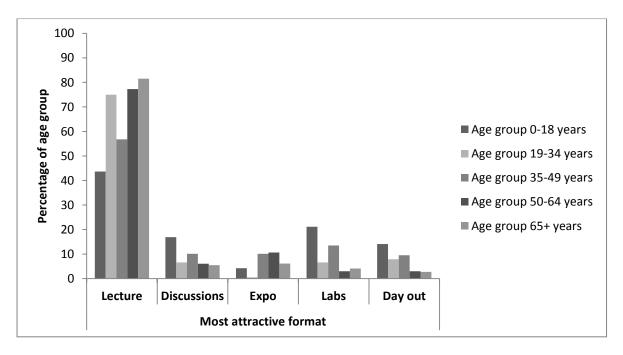


Figure 5: A bar chart indicating the choice of main attraction to Brain Day formats by age group.

Note: There was no significant difference in the main choice of lectures for different age groups. However, preferences for the second choice significantly varied with age.

Formats Attended at Brain Day

There were no significant differences between how the three cohorts rated attendance. The overall sample indicated that lectures were the most attended format at Brain Day (M = 89.1%, 95% CI [86.9-91.6]). Most people visited more than one format during the day (M = 72.3%, 95% CI [69.1-75.9]); 59.8% of participants attended the community expo, while 38.3% and 30.1% of participants attended discussions and hands-on laboratory experiments respectively (see Table 1). As reflected in the attractiveness data, participants aged 0-18 years and 35-49 years attended the science laboratory experiments more than older attendees, while the older age groups were more involved with the community expo. Discussions and labs were the formats most purposefully *not* attended by older age groups.

Usefulness of Formats

Participants rated the usefulness (as defined by themselves) of the formats they did attend and again, lectures came top, with no significant differences between annual cohorts. Within the overall sample, lectures were rated as most useful by 83.8% (95% CI [80.8-86.7]) of participants. The attendance and perceived usefulness of the various formats can be seen in Table 1 and Figure 6. Only 25.6% of people attending the expo found it useful, 32.7% found the discussions useful, and 37.4% found the laboratory experiments useful.

Participants were asked to rate agreement using Likert scales (1-5 rating) with various statements about Brain Day and the formats they engaged with, with a rating of 5 indicating they strongly agreed with the statement. The three annual cohorts were combined to give one overall sample. Brain Day as a whole was rated highly by participants as 'a good day out for the whole family' (M = 4.2, SD = 0.8). Notably, there was high agreement with the statements 'Brain Day has helped me to learn more about how to keep my brain in optimum health' (M= 4.2, SD = 0.7) and 'I think lectures are a good way to gain information on brain research' (M = 4.5, SD = 0.7). Participants strongly disagreed with the statement 'I did not learn anything useful for me or my family at Brain Day' (M = 1.5, SD = 0.7) and they also disagreed with the statement 'I cannot understand neuroscience as it is too confusing and complicated' (M = 2.2, SD = 0.8). A Pearson correlation indicated there was a significant positive relationship between participants agreeing 'I think lectures are a good way to gain information on brain research' and 'I think that Brain Day has helped me to learn more about how to keep my brain in optimum health' r(450)= .36, p < .001. This indicates lectures are perceived as an effective form of learning and knowledge translation at this event.

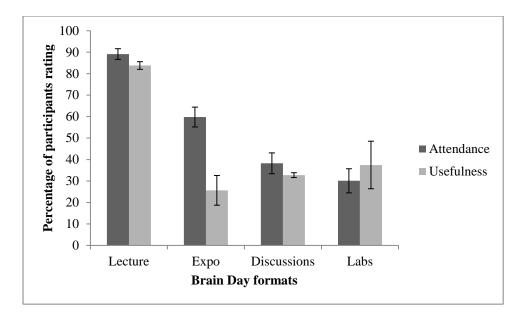


Figure 6: A bar chart indicating the attendance and perceived usefulness of Brain Day formats.

	Brain Day	2011	2012	2013	Mean
	Format	%	%	%	%
Participants who attended the format	Lecture	91.9	88.6	87.0	89.1
	Expo	58.8	64.8	55.7	59.8
	Discussions	33.1	39.0	42.7	38.3
	Labs	25.8	36.4	28.1	30.1
	More than one format	70.4	77.1	69.3	72.3
Participants who rated the format as their main reason for attending	Lecture	79.0	73.3	78.1	76.8
	Expo	9.0	10.2	8.9	9.3
	Discussions	7.3	10.2	10.4	9.3
	Labs	7.3	8.9	12.0	9.4
	Day Out	8.6	7.6	6.8	7.7
Participants who rated the format as their second main reason for attending	Lecture	6.4	9.3	8.4	8.1
	Expo	25.3	27.5	15.7	22.9
	Discussions	15.9	19.9	30.9	22.2
	Labs	9.0	14.4	11.5	11.7
	Day Out	12.5	11.9	10.0	11.4
Participants who attended a format and rated it as useful	Lecture	81.8	85.2	84.4	83.8
	Expo	33.6	20.9	22.4	25.6
	Discussions	33.8	31.5	32.9	32.7
	Labs	33.3	29.1	50.0	37.5

Table 1: Percentage ratings of attractiveness, attendance and usefulness of Brain Day formats

Note: Many participants did not rank the formats in full, or rated a number of options as their number one

choice, so percentages do not add up to 100%.

Understanding Format Choice

Participants were asked to describe why they ranked their format choices in the manner they did. The following five inductive themes, compiled from responses from all three cohorts, capture the core messages reported by participants.

Interested in learning. This theme encompassed the participants' general interest and motivation for learning. Participants indicated that they enjoyed learning for the sake of learning and that neuroscience was a particularly interesting topic. This was the dominant theme in the open responses with 33% of responses giving this thematic reason.

Afflicted with curiosity. Male, age 59, NZ European

To learn more and expand on current knowledge. Female, (age not given), NZ European Acquisition of knowledge and understanding. Female, (age not given), European I'm interested in learning. Male, age 16, NZ European

This theme is consistent with the majority of participants choosing lectures as their preferred format. Participants indicated that whilst they generally preferred lectures as a learning format, they particularly found the style at Brain Day to be interesting and informative.

I find the lectures very interesting and on topics that I haven't learnt about in previous education. Also think the lectures are not only informative but also entertaining. Female, age 45, NZ European High quality lectures going, easily digested information including links to sources of more information. Male, age 65, NZ European The themes are very interesting and I prefer listening to a lecture rather than reading an article.

Female, age 19, European

Knowledge is power. This theme brought together participants who had an interest in a specific condition, which affected themselves or a person they knew, with 26% of responses citing this theme. This is related to the concept of health literacy, with participants indicating that more information enabled them to discuss and interact with health professionals or scientists with more confidence.

Knowledge and information increases sense of power i.e. decreases sense of helplessness in having a progressive incurable disease. Male, age 64, NZ European I am aging and concerned that both my brain and body age 'well'! Husband had a stroke so always interested. Knowledge is stimulating and power! Female, age 72, NZ European

Because neither the Registrar nor the Neurosurgeon would discuss the way the brain works - with me after two MRI scans and identification of two meningioma... I valued the scientists showing youngsters - wish I'd had such explanation rather earlier in my life. Female, age 79, NZ European

Participants were also seeking practical advice about brain health maintenance and improvement.

Having had parents with Alzheimer's – I am interested to learn if I can help my brain to stay alive longer. Female, age 62, NZ European

To learn how to maintain my brain at as high a level as possible. Male, age 68, European I had a stroke, so I want to know everything about my brain and how to develop it back after the damage. Female, age 51, Asian

Research and expert opinion. In this theme participants indicated that they wanted to hear first-hand information and opinions from experts in the field, with 20% of the responses citing this reason. They appreciated the personal knowledge and experience built up by scientists and hoped to learn directly from the people undertaking research.

Opportunity to hear lecturers on topics they are passionate about and they talk with knowledge and enthusiasm. Female, age 54, Asian Talking to scientist helps sift fact from fiction. Get to know who is doing what research and see if I can help. Male, age 54, NZ European The quality of speakers/professors available was too good an opportunity to miss. I think their research is absolutely amazing and fascinating. Female, age 35, Pacific Peoples

Participants also indicated that they appreciated the process of research itself, as a way of discovering new knowledge. They wanted to learn about the latest cutting-edge developments in the field of neuroscience.

Interested in research and progress of research on subjects. Female, age 13, NZ European Because of the variety of choice available, free to the public, marvellous opportunity to learn new/latest research without cost. Female, age 64, NZ European

Career and professional development. This theme indicated that Brain Day was relevant to the participants' career path or job, with 16% of responses citing this theme. Most participants indicated that they attended Brain Day to update their professional knowledge as part of 'Continuing Professional Development' or 'Continuing Medical Education'.

I'm a pharmacist and I'm interested in understanding diseases and conditions as I'm usually involved in a multidisciplinary team. Female, age 37, NZ European. As a speech language therapist 'the brain' is a high interest area. Female, age 58, NZ European As an occupational therapist I am working with people with cognitive decline, so the lectures are very relevant and important. Female, age 36, NZ European

Some participants were also interested in gaining more information in order to direct their future career choice. *Talking to scientists - because I have many options to study at uni [sic] but not sure which one to take. If I experience it for myself I would know what I would be doing at the end of the day. Male, (age not given), African*

I'm a high school student in year 13. I'm keen to experience what studying at university is like before I leave school. All of the lectures were on very interesting topics. I was just as keen to go to the discussions. I love discussions and arguments. Female, age 16, NZ European

Other participants indicated that knowledge and understanding on the brain would be useful in many professions and that they would pass this information on to others.

I am very interested in how the brain works. As a teacher I think it is very important to try and understand the brain more. Female, age 22, NZ European

To learn more so I can pass info on to residents at the retirement village I work at. Female, age 56, NZ European

Engaging in curiosity. This theme stems from participants who had ranked laboratory experiments as their main format choice, with only 5% citing this reason. Participants were mainly parents who wanted to engage their children in science activities.

I wanted to engage my daughter in curiosity about the human brain. Female, age 33, NZ European. Great for children to speak to scientists. Female, age 40, NZ European Because I have 3 young children, I often like to take them to some sort of special day like this. This

gives them a bit more understanding of how their brain works and they also have fun in the kiddies' area. Female, age 39, Asian

Other parents indicated that they were attending due to their children's interests or needs at school.

Great information for our children, both currently studying the brain at school. Female, age 41, NZ

European

We have a 7 year old son who really wants to know how the brain works. Male, age 44, NZ

European

Some participants were children themselves, who indicated that they enjoyed learning through hands-on experiences.

Because I like doing hands-on experiments. And I'm also interested in the brain. Male, age 10, Latin American

I chose science lab experiments because I think having to learn with a hands-on experience is fun but you also learn sooo [sic] much. Female, age 13, Asian

Discussion

Adult Preferences for Engagement and Learning Formats

This study provides evidence that festival formats employing traditional PUS style communication, namely lectures, were preferred by the majority of adult participants, with the primary motivation being non-formal learning. While the 'mixed economy' of engagement orders found in science festivals (Holliman et al., 2009) was clearly utilised and accessed at Brain Day Auckland, formats enabling PES two-way dialogue were not necessarily preferred. The data highlighted how participants actively sought out first order engagement, with their primary goal being the enjoyment and empowerment of learning new knowledge and information. This reinforces data from other science festivals, where participants highlighted the role of science festivals in 'creating interest' in science topics (Grant, 2004; Jensen & Buckley, 2012).

Participants were consistent over time (three years) in their preference for a lecture format at the science festival. Over three quarters of participants (M = 76.8%) ranked lectures as their main attraction, and this was consistent for age, gender, ethnicity, and education, with no statistically significant differences found between groups or across the three years. Almost all participants (M = 89.1%) attended at least one lecture, with lectures being the format which most participants (M = 83.8%) rated as useful, with high agreement (M = 4.5) that they

had learnt something at Brain Day. However, nearly three quarters (72.3%) of participants also participated in other formats at the festival, which reinforces assertions that science festivals enable multiple orders of public engagement (Holliman et al., 2009). While the movements of participants were not tracked, we postulate that the science festival environment enables people to learn new information through first order engagement, and then move elsewhere to discuss it directly with scientist or community experts through second order dialogue engagement. Direct interaction with scientists was highlighted as a key benefit for science festival audiences in previous research (Jensen & Buckley, 2012).

For family audiences, both quantitative and qualitative data indicated that hands-on lab experiments were the second preferred learning format for adults aged 35-49 years and children (0-18 age group). Qualitative data indicated that this represented parents bringing children to engage in learning; interestingly parents did have the goal of learning (non-formal learning) but the children may not have had learning as their primary goal, instead preferring to primarily have fun (informal learning). Topic choice and experiment design may make a difference to the attractiveness of other formats, as discussions were the second choice for the sample in 2013, while the community expo was the second choice in other years. This study reinforces existing research indicating that science festivals are unique in enabling varied levels of engagement and learning styles to take place at the same time, meeting audience requirements through a variety of formats, interactions, and communicators (Holliman et al., 2009; Jensen & Buckley, 2012).

Non-Formal Learning

The qualitative data supported the quantitative data, indicating that participants were motivated by learning new knowledge and understandings of science, health, neuroscience, and more general research topics. Five themes highlighted the different reasons participants wanted to learn, including; Interested in learning, Knowledge is power, Research and expert opinion, Professional and career development, and Engaging in curiosity. While festivals may provide an informal learning environment, most interactions should be considered as non-formal learning, where learning is intentional (Eshach, 2007). This places festivals into an informal science education context, where learning needs to be engaging and enjoyable (McCallie et al., 2009) and highlights that science festivals can be educational leisure experiences enabling learning for fun (Packer, 2006). It also reinforces findings from USA science festivals, with 75% of participants stating that festivals 'made science learning fun' (Science Festival Alliance, 2013 p6).

Participants indicated that they associated lectures with learning, as they wanted to hear up to date information about the latest thinking in the field, directly from knowledgeable experts undertaking the research. While Fogg-Rogers *et al.* 2015 Knowledge is power: adult audience preferences for science festival formats

lectures can be associated with the final 'evidence' stage of science communication (Bucchi, 2008), the qualitative data indicated that participants did not view Brain Day lectures in this way. Brain Day lectures were described as being fun, engaging, opinionated, and insightful. This may be because of the design of the lectures, being only 20 minutes long with extra time for audience questions, and including an insight into the research process and future directions (Centre for Brain Research, 2012a). This fits with literature urging scientists to communicate the 'Public Understanding of Research' (Pickersgill, 2011) by representing scientists themselves (Horst, 2013) and by presenting a 'deviation' model of science as a continuing discussion of evidence, risk and uncertainty (Bucchi, 2008). The lectures have been developed in a research centre which has a long history of engaging with the community (Fogg, 2009), and as such a deep understanding of audience needs may have been developed. Further research is warranted to determine whether different lecture styles can generate similar results.

This data gives weight to concepts of scientific literacy whereby not everyone can be truly scientifically literate, and instead the 'expert' has a vital role in informing public scientific debate (Laugksch, 2000; Shamos, 1995). Previous studies have indicated that young audiences felt they did not learn enough from dialogue events where their opinions were given equal weight (Wilkinson, Dawson, & Bultitude, 2011), indicating a desire for first order engagement. Indeed, the notion that knowledge is empowering in itself is central to the concepts of scientific and health literacy as an asset; by being able to inform and influence individual and community self-efficacy and behaviour (Laugksch, 2000; Nutbeam, 2000). Further research is warranted to explore whether audiences who seek out learning through lectures do actually gain new understanding, or whether subsequent dialogue and discussion is helpful to consolidate this knowledge.

Contexts of Relevance

The lectures were cited as being able to provide practical advice and information on health disorders in order to build on experiential knowledge, as indicated in health literacy literature (Wilcox et al., 2009). Topic choice is clearly critical, as learning is most engaging when it is relevant to the audiences' lives and values and where it can directly influence their health or policy decisions (McCallie et al., 2009). Neuroscience is a context of relevance to the audience attracted to the festival, but not only that, the audience is contextually relevant to the scientists researching the brain and brain diseases. As such, knowledge of audience needs (Bray et al., 2011) and the contextual framework for engagement (Weigold, 2001) may have been refined over several years to enable the delivery of stimulating and relevant lectures. This reinforces literature indicating that health sciences are a popular subject for public and patient communications (Cohen et al., 2008) and so audience preferences Fogg-Rogers *et al.* 2015 Knowledge is power: adult audience preferences for science festival formats

encountered in this study may not hold true for other topics; further research is warranted at other science festivals. Further research is also warranted to discern whether science festivals do stimulate changes in self-efficacy and behaviour, and whether this interest in learning about the topic is continued.

Limitations

This research was conducted at one health science festival, in one social environment, and as such the data needs to be treated in context without generalising more broadly. It must also be noted that this research took place in New Zealand, a country which has not had the same level of public health scares as elsewhere, such as the UK. As such, expert communication may be more trusted than elsewhere in the world, despite moves from policy officials to drive NZ science communication towards dialogic models of PES (Du Plessis, 2003).

While lectures may be a suitable format for the majority of participants in our study, the particular ethnic and socio-economic mix of audiences highlighted that not all sections in the NZ public were being reached. While a wide spread of ages, gender and education levels were represented in the sample, it was notably skewed towards older people, females, and highly-educated postgraduates. Māori and Pacific Peoples were particularly under-represented. Age group and education level were also found to be positively correlated; so while the sample did include people with less education, this may have been because they were younger and had not yet completed their education. This data is similar to research from science festivals in the USA, where the samples also tended to be highly educated, white and female (Science Festival Alliance, 2013). More work is needed to reach and engage groups whose preference is not to seek out learning or attend science focussed events.

Any questionnaire relying on self-selection encounters response bias (Denscombe, 2010b), in that participants who completed the survey may be the most opinionated or literate and may not be a true reflection of the entire population. Therefore, while the participants who completed the questionnaire mainly preferred lectures, we can't be certain this is true of the entire Brain Day audience. However, audience figures certainly reinforced the questionnaire data, as lectures were consistently full on all three annual Brain Days, with some presentations attracting audiences of up to 1000 people.

Future Directions and Implications for Practitioners

As emphasised earlier, this research was conducted at one health science festival in one social environment. As such, the conclusion that lectures are a preferred format should be kept in context and much further research is warranted. In particular, it would be interesting to replicate this study at health science festivals in other Fogg-Rogers *et al.* 2015 Knowledge is power: adult audience preferences for science festival formats

countries, or at science festivals encompassing wider topic choices. Science festivals attracting audiences with different characteristics would also make interesting research contexts, to explore whether preferences for lectures from older, educated adult audiences also hold true for younger or less educated audiences. This study indicated that younger audience members still significantly preferred lectures over other formats, however the sub-sample size (0-34 year olds = 21%) was much smaller than the rest of the age groups (35 years plus = 69%). More work may be needed to discern whether non-formal learning is a priority for younger age groups, and whether under-served groups are excluded by the more academic style of learning presented by lectures. Finally, the lecture as a concept would be interesting to explore, to discern whether standalone lectures are as attractive when taken out of the science festival environment. Our view is that lectures in a science festival environment offer a unique opportunity for information dissemination alongside further opportunities for discussion and interaction presented by other formats.

Conclusion: Health Literacy as an Asset

While two-way individual interactions are a valuable aim for science festivals, this does not hold true if attempts for dialogue, feedback and participation are at the expense of audience needs for health and scientific knowledge. A limited view of first order engagement and public communication as a 'deficit model' fails to take into account the concept that public engagement may be temporal, with interactions happening over time. Our view is that public engagement should be viewed on a continuum, whereby information flow enables and facilitates interaction between publics and scientists. All methods of engagement are needed to fulfil this information flow; publics may wish to contribute to research dialogue and policy with their lay knowledge, but first may want more scientific knowledge in order to do so.

Within health communication, health literacy is viewed as a personal and community asset, rather than a measurement of knowledge. This was highlighted in the qualitative data, with participants asserting that 'knowledge is power'. Learning about neuroscience not only gave them enjoyment but also more understanding and control over their own and their family's healthcare. This fits with Feinstein's view of science literacy as individuals and groups being able to 'integrate scientific ideas with other sources of meaning, connecting those ideas with their lived experience' to make meaning which is relevant to their lives (Feinstein, 2011 p180). We conclude that rather than thinking of lectures as purely one-way deficit communication, an asset-based model means we can redefine expert dissemination of research findings as central to an engagement model, building on the knowledge, skills and understandings that people already hold.

References

- Bandura, A. (2004). Health promotion by social cognitive means. *Health Education & Behavior : The Official Publication of the Society for Public Health Education, 31*, 143–164. doi:10.1177/1090198104263660
- Bauer, M. W. (2009). The Evolution of Public Understanding of Science--Discourse and Comparative Evidence. *Science Technology & Society*, 14(2), 221–240. doi:10.1177/097172180901400202
- Bay, J. L., Mora, H. A., Sloboda, D. M., Morton, S. M., Vickers, M. H., & Gluckman, P. D. (2012). Adolescent understanding of DOHaD concepts: a school-based intervention to support knowledge translation and behaviour change. *Journal of Developmental Origins of Health and Disease*, 3(6), 469–482.
- Bell, P., Lewenstein, B., Shouse, W. A., & Feder, M. A. (2009). Learning Science in Informal Environments-People, Places and Pursuits. Learning Science in Informal Environments-People, Places and Pursuits. Washington DC, USA: National Academies Press.
- Bensaude Vincent, B. (2014). The politics of buzzwords at the interface of technoscience, market and society: The case of "public engagement in science." *Public Understanding of Science*. doi:10.1177/0963662513515371
- Berkman, N. D., Sheridan, S. L., Donahue, K. E., Halpern, D. J., & Crotty, K. (2011). Low health literacy and health outcomes: an updated systematic review. *Annals of Internal Medicine*, 155, 97–107. doi:10.7326/0003-4819-155-2-201107190-00005
- Besley, J. C., Oh, S. H., & Nisbet, M. (2013). Predicting scientists' participation in public life. Public Understanding of Science (Bristol, England), 22(8), 971–87. doi:10.1177/0963662512459315
- Bray, B., France, B., & Gilbert, J. K. (2011). Identifying the Essential Elements of Effective Science Communication: What do the experts say? *International Journal of Science Education, Part B*, 2(1), 23– 41. doi:10.1080/21548455.2011.611627
- Bristol Food Connections. (2014). Get Involved. Retrieved from http://www.bristolfoodconnections.com/get-involved/
- British Interactive Group. (2014). Annual Calendar of UK Science Festivals. Retrieved December 19, 2014, from http://www.big.uk.com/festivals
- Bucchi, M. (2008). Of deficits, deviations and dialogues. Theories of public communication of science. In B. Trench & M. Bucchi (Eds.), *Handbook of public communication of science and technology*. Routledge.
- Bultitude, K., McDonald, D., & Custead, S. (2011). The Rise and Rise of Science Festivals: An international review of organised events to celebrate science. *International Journal of Science Education, Part B*, 1(2), 165–188. doi:10.1080/21548455.2011.588851
- Centre for Brain Research. (2012a). Brain Day 2012. Retrieved December 19, 2014, from https://www.fmhs.auckland.ac.nz/en/faculty/cbr/brain-awareness-week/previous-brain-weeks/brain-week-2012/brain-day-2012.html
- Centre for Brain Research. (2012b). What is Brain Day? Retrieved December 22, 2014, from https://www.fmhs.auckland.ac.nz/en/faculty/cbr/brain-day-2014/what-is-brain-day.html
- Cohen, E. R. M., Masum, H., Berndtson, K., Saunders, V., Hadfield, T., Panjwani, D., ... Singer, P. A. (2008). Public engagement on global health challenges. *BMC Public Health*, 8, 168. doi:10.1186/1471-2458-8-168

- Crowell, A., & Schunn, C. (2014). Scientifically literate action: Key barriers and facilitators across context and content. *Public Understanding of Science*, 23(6), 718–733. doi:10.1177/0963662512469780
- Denscombe, M. (2010a). Mixed Methods. In *The Good Research Guide: for small-scale social research projects* (4th ed., p. 373). Maidenhead, UK: Open University Press, McGraw-Hill Education.
- Denscombe, M. (2010b). Questionnaires. In *The Good Research Guide: for small-scale social research projects* (p. 373). Maidenhead, UK: Open University Press, McGraw-Hill Education.
- Devonshire, I. M., & Hathway, G. J. (2014). Overcoming the Barriers to Greater Public Engagement. *PLoS Biol*, 12(1), e1001761. Retrieved from http://dx.doi.org/10.1371/journal.pbio.1001761
- Dowie, M. J., & Nicholson, L. F. B. (2011). A case study for outreach: the Auckland experience of the New Zealand Brain Bee Challenge. *The Neuroscientist : A Review Journal Bringing Neurobiology, Neurology* and Psychiatry, 17, 9–17. doi:10.1177/1073858410367520
- Du Plessis, R. (2003). Democracy, participation and "scientific citizenship": New Zealand initiatives. In *Policy* and *Politics in a Globalising World*'.
- Eshach, H. (2007). Bridging In-school and Out-of-school Learning: Formal, Non-Formal, and Informal Education. *Journal of Science Education and Technology*, *16*(2), 171–190. doi:10.1007/s10956-006-9027-1
- Falk, J. H., Storksdieck, M., & Dierking, L. D. (2007). Investigating public science interest and understanding: evidence for the importance of free-choice learning. *Public Understanding of Science*. doi:10.1177/0963662506064240
- Feinstein, N. (2011). Salvaging science literacy. Science Education, 95, 168–185. doi:10.1002/sce.20414
- Festival of Nature. (2014). Bigger, Better, Wilder. Retrieved from http://www.bnhc.org.uk/festival-of-nature/
- Fikus, M. (2005). Audiences. In *The White Book: Science Communication Events in Europe* (pp. 31–70). European Science Communication Events Association.
- Fogg, L. (2009). Communities at the Heart of the CBR. *Connections*, *1*. Retrieved from http://www.fmhs.auckland.ac.nz/faculty/cbr/news/_docs/newsletter/CBRconnections_summer0910web.pd f
- Frantz, K. J., McNerney, C. D., & Spitzer, N. C. (2009). We've Got NERVE: A Call to Arms for Neuroscience. *The Journal of Neuroscience*, 29(11), 3337–3339.
- Frisch, A.-L., Camerini, L., Diviani, N., & Schulz, P. J. (2012). Defining and measuring health literacy: how can we profit from other literacy domains? *Health Promotion International*, 27, 117–26. doi:10.1093/heapro/dar043
- Getz, D. (2010). The Nature and Scope of Festival Studies. *International Journal of Evant Management Research*, *5*, 1–47.
- Grant, L. (2004). Evaluation of Cheltenham Festival of Science 2004.
- Holliman, R., Collins, T., Jensen, E., & Taylor, P. (2009). *ISOTOPE: Informing Science Outreach and Public Engagement. Final Report of the NESTA-funded ISOTOPE Project.* Milton Keynes, UK.
- Horst, M. (2013). A Field of Expertise, the Organization, or Science Itself? Scientists' Perception of Representing Research in Public Communication. *Science Communication*, 35(6), 758–779. doi:10.1177/1075547013487513
- Fogg-Rogers et al. 2015 Knowledge is power: adult audience preferences for science festival formats

- House of Lords Select Committee on Science and Technology. (2000). *Science and Society Third Report*. Retrieved from http://www.publications.parliament.uk/pa/ld199900/ldselect/ldsctech/38/3802.htm
- IBM Corp. (2011). IBM SPSS Statistics for Windows. Armonk, NY.
- Illes, J., Moser, M. A., McCormick, J. B., Racine, E., Blakeslee, S., Caplan, A., ... Weiss, S. (2010). Neurotalk: improving the communication of neuroscience research. *Nature Reviews. Neuroscience*, 11, 61–69. doi:10.1038/nrn2773
- Ipsos MORI. (2014). Public Attitudes to Science 2014 (p. 194). Retrieved from https://www.ipsosmori.com/Assets/Docs/Polls/pas-2014-main-report.pdf
- Irwin, A. (2008). Risk, science and public communication: Third-order thinking about scientific culture. In M. Bucchi & B. Trench (Eds.), *Handbook of Public Communication of Science and Technology* (pp. 199–212). Oxford, UK: Routledge.
- Ishikawa, H., & Kiuchi, T. (2010). Health literacy and health communication. *BioPsychoSocial Medicine*, *4*, 18. doi:10.1186/1751-0759-4-18
- Jensen, E., & Buckley, N. (2012). Why people attend science festivals: Interests, motivations and self-reported benefits of public engagement with research. *Public Understanding of Science*. doi:10.1177/0963662512458624
- Laugksch, R. (2000). Scientific literacy: A conceptual overview. *Science Education*, 84, 71–94. doi:10.1002/(SICI)1098-237X(20001)84:1<71::AID-SCE6>3.0.CO;2-C
- Liu, X. (2009). Beyond science literacy: Science and the public. *International Journal of Environmental & Science Education*, *4*, 301–311.
- McCallie, E., Bell, L., Lohwater, T., Falk, J. H., Lehr, J. L., Lewenstein, B. V., & Needham, C. (2009). *Many Experts, Many Audiences: Public Engagement with Science and Informal Science Education*. Washington DC, USA.
- Ministry of Business Innovation and Employment. (2014). National Science Challenges. Retrieved from http://www.msi.govt.nz/update-me/major-projects/national-science-challenges/
- National Coordinating Centre for Public Engagement. (2014a). STEM engagement. Retrieved December 19, 2014, from http://www.publicengagement.ac.uk/do-it/techniquesapproaches/stem-engagement
- National Coordinating Centre for Public Engagement. (2014b). What is public engagement? Retrieved from http://www.publicengagement.ac.uk/what/
- Neurological Foundation of New Zealand. (2012). Brain Awareness Week. Auckland, New Zealand. Retrieved from http://www.neurological.org.nz/what-we-do/brain-awareness
- Neurological Foundation of New Zealand. (2013). Brain Day Auckland. Retrieved from http://www.neurological.org.nz/news-events/press-releases/brain-awareness-week-2013---week-researchbrain-0
- Newcastle University and the British Science Association. (2014). *British Science Festival 2013 Evaluation Report Executive Summary* (p. 7). Newcastle, UK. Retrieved from http://www.britishscienceassociation.org/sites/default/files/root/festival/British Science Festival 2013 Evaluation Report Executive Summary 070114.pdf
- Nolin, J., Bragesjö, F., & Kasperowski, D. (2006). Science Festivals and Weeks as Spaces for OPUS. *Optimisng Public Understanding of Science and Technology*.
- Fogg-Rogers et al. 2015 Knowledge is power: adult audience preferences for science festival formats

- Nutbeam, D. (2000). Health literacy as a public health goal: a challenge for contemporary health education and communication strategies into the 21st century. *Health Promotion International*, *15*, 259–267. doi:10.1093/heapro/15.3.259
- Nutbeam, D. (2008). The evolving concept of health literacy. *Social Science & Medicine*, 67, 2072–2078. doi:10.1016/j.socscimed.2008.09.050
- NZ International Science Festival. (2014). Aims and Objectives. Retrieved July 29, 2014, from http://www.scifest.org.nz/about-us/aims-and-objectives
- O'Connor, C., & Joffe, H. (2014). Social Representations of Brain Research: Exploring Public (Dis)engagement With Contemporary Neuroscience . *Science Communication*, 36 (5), 617–645. doi:10.1177/1075547014549481
- OECD. (2006). Programme for International Student Assessment (p. 23).
- Office of Science and Technology. (2004). UK Science Festivals: PEST or not?. London, UK.
- Organisation for Economic Cooperation and Development. (2014). Recognition of Non-formal and Informal Learning. Retrieved from http://www.oecd.org/education/skills-beyond-school/recognitionofnon-formalandinformallearning-home.htm
- Oxford Dictionaries. (2014). Learning. Retrieved from http://www.oxforddictionaries.com/definition/english/learning
- Packer, J. (2006). Learning for Fun: The Unique Contribution of Educational Leisure Experiences. *Curator: The Museum Journal*, 49, 329–344. doi:10.1111/j.2151-6952.2006.tb00227.x
- Palmer, S. E., & Schibeci, R. A. (2012). What conceptions of science communication are espoused by science research funding bodies? *Public Understanding of Science*. doi:10.1177/0963662512455295
- Pickersgill, M. D. (2011). Research, engagement and public bioethics: promoting socially robust science. *Journal of Medical Ethics*. doi:10.1136/jme.2010.041954
- Pleasant, A., & Kuruvilla, S. (2008). A tale of two health literacies: public health and clinical approaches to health literacy. *Health Promotion International*, 23, 152–159. doi:10.1093/heapro/dan001
- QSR International Pty Ltd. (2010). NVivo qualitative data analysis software.
- Research Councils UK. (2010). *Concordat for Engaging the Public with Research*. Retrieved from http://www.rcuk.ac.uk/per/Pages/Concordat.aspx
- Riise, J. (2008). Bringing science to the public. In D. Cheng, M. Claessens, N. R. J. Gascoigne, J. Metcalfe, B. Schiele, & S. Shi (Eds.), *Communicating Science in Social Contexts: New Models, New Practices* (pp. 301–309). Springer. doi:10.1007/978-1-4020-8598-7_18
- Rowe, G., & Frewer, L. J. (2005). A Typology of Public Engagement Mechanisms. Science, Technology & Human Values, 30(2), 251–290. doi:10.1177/0162243904271724
- Royal Institution. (2014). Biography of Michael Faraday. Retrieved December 19, 2014, from http://www.rigb.org/our-history/people/f/michael-faraday

Science Festival Alliance. (2013). Key Findings of Independent Evaluation (p. 14).

Shamos, M. H. (1995). The Myth of Scientific Literacy (p. 261). Rutgers University Press.

- Singapore Science Festival. (2014). About Singapore Science Festival. Retrieved December 22, 2014, from https://www.facebook.com/singaporesciencefest/info?tab=page_info
- Sperduti, A., Crivellaro, F., Rossi, P. F., & Bondioli, L. (2012). "Do Octopuses Have a Brain?" Knowledge, Perceptions and Attitudes towards Neuroscience at School. *PLoS ONE*, 7, e47943. doi:10.1371/journal.pone.0047943
- Statistics New Zealand. (2013). 2013 Census Quick Stats. Retrieved from http://www.stats.govt.nz/Census/2013-census/profile-and-summary-reports/quickstats-about-nationalhighlights/cultural-diversity.aspx
- Stilgoe, J., Lock, S. J., & Wilsdon, J. (2014). Why should we promote public engagement with science? Public Understanding of Science (Bristol, England), 23, 4–15. doi:10.1177/0963662513518154
- Sykes, S., Wills, J., Rowlands, G., & Popple, K. (2013). Understanding critical health literacy: a concept analysis. *BMC Public Health*, *13*, 150. doi:10.1186/1471-2458-13-150
- Thomas, D. R. (2006). A General Inductive Approach for Analyzing Qualitative Evaluation Data. *American Journal of Evaluation*, 27(2).
- Trench, B. (2008). Towards an Analytical Framework of Science Communication Models. In *Communicating Science in Social Contexts* (pp. 119–135). Springer Netherlands.
- University of the West of England. (2014). Bristol Bright Night. Retrieved from http://info.uwe.ac.uk/events/event.aspx?id=16135
- USA Science & Engineering Festival. (2014). Our Mission. Retrieved December 22, 2014, from http://www.web03.usasciencefestival.org/about/mission.html
- Weigold, M. F. (2001). Communicating Science: A Review of the Literature. Science Communication. doi:10.1177/1075547001023002005
- Wellcome Trust. (2012a). Analysing the UK Science Education Community: The contribution of informal providers (p. 78).
- Wellcome Trust. (2012b). *Review of Informal Science Learning*. London, UK. Retrieved from web_document/wtp040862.pdf
- Wellcome Trust. (2014). Festivals. Retrieved December 19, 2014, from http://www.wellcome.ac.uk/Funding/Public-engagement/Engagement-with-your-research/Support-and-resources/Festivals/index.htm
- Wilcox, S., Sharkey, J. R., Mathews, A. E., Laditka, J. N., Laditka, S. B., Logsdon, R. G., ... Liu, R. (2009). Perceptions and beliefs about the role of physical activity and nutrition on brain health in older adults. *The Gerontologist*, 49 Suppl 1, S61–S71. doi:10.1093/geront/gnp078
- Wilkinson, C., Dawson, E., & Bultitude, K. (2011). "Younger People Have Like More of an Imagination, No Offence": Participant Perspectives on Public Engagement. *International Journal of Science Education, Part B: Communication and Public Engagement*, 2(1), 43–61.
- World Science Festival. (2014). About the World Science Festival. Retrieved from http://www.worldsciencefestival.com/about/
- Wynne, B. (2006). Public engagement as a means of restoring public trust in science Hitting the notes, but missing the music? In *Community Genetics* (Vol. 9, pp. 211–220). doi:10.1159/000092659

Zardetto-Smith, A. M., Mu, K., Phelps, C. L., Houtz, L. E., & Royeen, C. B. (2002). Brains rule! fun = learning = neuroscience literacy. *The Neuroscientist : A Review Journal Bringing Neurobiology, Neurology and Psychiatry*, 8, 396–404. doi:10.1177/107385802236965