#### Towards a Model-based Approach to Evaluate the Effectiveness of e-Learning

Rawad Hammad, Mohammed Odeh, Zaheer Khan Software Engineering Research Group, University of the West of England, Bristol, UK <u>Rawad.Hammad@uwe.ac.uk</u> <u>Mohammed.Odeh@uwe.ac.uk</u> <u>Zaheer2.Khan@uwe.ac.uk</u>

**Abstract:** There is a lack of a standard based approach that can be used to evaluate the effectiveness of different e-learning models due to their diversity and complexity. This paper introduces a new evaluation approach to assess the effectiveness of e-learning models. This approach is derived using: (i) the ISO 25010 "Systems and software Quality Requirements and Evaluation (SQuaRE): System and software quality models" and (ii) the ISO 25012 "Systems and software Quality Requirements and Evaluation (SQuaRE): Data quality model". Hence, the proposed evaluation approach is based on the following three main models: (i) quality in use, (ii) product quality and (iii) data quality models. In this research the proposed evaluation approach has been applied to compare and evaluate capabilities of five different e-learning models.

In addition to core qualities of ISO25010 and ISO25012 models, new qualities such as pedagogical, semantic and process-based techniques are defined to accommodate domain-specific aspects. The application of the proposed evaluation approach reveals promising results such as: (i) its ability to abstract the semantic heterogeneity between different terminologies used to describe the capabilities of different e-learning models and (ii) its holistic approach as well as its ability to be extended to assess unstructured e-learning contents. Additionally, this research identifies a list of e-learning models' capabilities where some are common between different models e.g. interoperability and reusability; and others are specific to certain models such as processability.

Keyword: e-learning effectiveness, e-learning evaluation, data quality, product quality, quality in use, e-

learning capabilities

#### 1. Introduction

The widespread use of e-learning in different contexts (e.g. academic institutions, on-job training, etc.) has led to the proliferation of a spectrum of e-learning models where significant differences between these models exist (e.g. adaptive versus one-size-fits-all e-learning). In this context, e-Learning model refers to the specific role technology plays in support learning and teaching. In addition, e-Learning practitioners (e.g. learners, instructors, etc.) use e-learning differently, which impacts the evaluation of e-learning. So, different approaches have been used for e-learning evaluation such as: (i) *comparing e-learning with traditional learning* which is empirically robust (Murray and Pérez, 2015); (ii) *benchmarking models* which often disregard key variables in the wider e-learning context or their designers are locked into a particular model of e-learning that limits their transferability e.g. Williams, Kear and Rosewell (2012); (iii) *using evaluation tools* to monitor and analyse user interaction yet they lack guidance on interpretation and analysis (Hand, 2012); (iv) *evaluating e-learning models from practitioners' perspective* (e.g. AbuShaban and Hammad (2006)); and (v) *product evaluation* done by third party which often disconnect systems from their actual application (Tseng, Lin and Chen, 2011).

Generally, effectiveness refers to the accuracy and completeness with which users achieve specified goals (ISO/IEC 25010 2011). However, the effectiveness of e-learning is not precisely defined because it varies from one context to another. For instance, Novo-Corti, Varela-Candamio and Ramil-DíAz use it to refer to the relation between time spent in e-learning and its influence on learners' grades and achievements (2013); Johnson, Gueutal and Falbe identified a list of factors affecting e-learning effectiveness but they are limited to some of individual learner and technology characteristics (2009); Halachev refers to a list of factors related to learners, course content, teachers and technologies (2009); and Tseng, Lin and Chen define five main aspects influencing e-learning effectiveness with sub criteria for each aspect but these criteria are not precisely defined (2011). However, attempts found in literature to define e-learning effectiveness lack comprehensiveness and locked into one or two e-learning perspectives such as: course design, technologies, content, etc. In this research, e-learning effectiveness refers to the extent of implementation of objectives as well as the results achieved in e-learning, where results include pedagogical and technical aspects (Halachev,

2009). This suggests dividing the overall factors affecting e-learning effectiveness into three main concerns: (i) technology-related, (ii) pedagogy-related and (iii) data-related (Hammad, Odeh and Zaheer, 2013).

Considering the promising results of adopting concern-based approaches in different contexts (e.g. Panunzio and Vardanega adopt it to capture extra-functional requirements in real-time software systems (2014), Khan (2009) adopts it for evaluation of software research, etc.), in this research, we introduce an e-learning effectiveness evaluation approach based on the design principle 'separation of concerns'. Examples on these e-learning concerns are: the quality of e-learning contents, quality of other types of data retained in the system, quality of using a system by a certain stakeholder in a specific context and quality of software/system. Each of these concerns will be handled by one or more model of the proposed *evaluation approach*. The rest of this paper is organised as follows: section two describes the context of e-learning evaluation, why it is needed and why it is challenging; section three introduces the proposed approach; *section 4 shows the application of the proposed approach on a case study; section 5 discusses and reflects* upon certain research issues; section 6 concludes the research and elaborates further on future directions.

# 2. The Context of e-Learning Evaluation

The latest survey of Technology-Enhanced Learning (TEL) for Higher Education in the UK (Walker et al 2014) shows number of considerable conclusions that are useful in the context of this research. *First*, it shows the wide adoption of TEL/e-learning approaches in UK Higher Education Institutions (HEIs) (i.e. 94 respondents, out of 158 institutions approached, are using e-learning tools.) *Second*, the report shows that e-learning is an intrinsic part of HEI strategies which continues to influence TEL development especially in teaching, learning and assessment. *Third*, the way that e-learning is adopted and applied is contextualised to a very large extent since e-learning is affected by most of the HEI components such as: resources, community, etc. *Fourth*, e-learning solutions need to be integrated with other external tools such as plagiarism detection and e-submission, which raises concerns related to conformance to standards. *Fifth*, the clear dominance of adopting commercial Learning Management Systems (LMS) reflects to the extent e-learning adoption can be costly.

In addition to the cost of LMSs, other concerns related to infrastructure, employment, training and resources can also add further costs and can be time-consuming during different stages of e-learning life cycle. Once an HEI opt for a certain e-learning solution (e.g. Blackboard Learn), it becomes difficult to change, since this change requires much effort (e.g. data migration, system configuration, etc.) Finally, the contextualised application of e-learning by HEIs shows the necessity of evaluating the effectiveness of e-learning. The previously-discussed concerns make the evaluation process challenging because it is extremely difficult to develop an approach that can objectively address different e-learning factors and their relationships.

## 3. Model-based Evaluation Approach

Due to the deficiency of the current e-learning evaluation approaches (e.g., usually provide general results, do not help in evaluating system quality, fail to capture operational levels -i.e. system in use-, their results are not transferable, etc.) and in order to respond to the above-mentioned challenges, we introduce an e-learning evaluation approach. We opted for a systematic and standard-based approach to add consistency to the proposed evaluation approach because different systems are evaluated against a coherent set of precisely-defined quality characteristics. This approach is based on: (i) the ISO 25010 Quality in use model, (ii) the ISO 25010 product quality model and (iii) the ISO 25012 Data quality model. Generally, ISO 25010 and ISO 25012 have been extensively used for system and software product evaluation on product and data quality levels. For instance, Lew and Olsina adopt ISO 25010 as a model for web quality (2011); Peters-Anders et al adopt ISO 25010 for evaluating large-scale smart cities projects (2014); Khan et al adopted it to evaluate integrated software systems (2012); and Rafique et al use ISO 25012 as an information quality evaluation framework (2012). Additionally, ISO 9126 - ISO 25010 precursor - has been used for e-learning evaluation (Chua and Dyson, 2004).

## 3.1 Models constituting the Evaluation Approach

Our proposed evaluation framework is composed of three main models in addition to a group of extended qualities to respond to e-learning particularities. Below is a brief description of the main models.

## 3.1.1 ISO/IEC 25010

ISO 25010 defines quality characteristics for measuring and evaluating the quality of systems and software products. The quality of a system refers to *the degree to which the system satisfies the stated and implied needs of its stakeholders, and thus provides value* (ISO/IEC 25010 2011). ISO 25010 defines two quality models:

(i) product quality (PQ) model which focuses on the target computer system that includes the target software product and (ii) quality in use (QiU) model which focuses on the human-computer system that includes the target computer system and target software product. PQ handles software static properties and system dynamic properties, yet QiU covers issues related to system use by a specific stakeholder in a certain context. *Firstly*, PQ characteristics are: functional suitability, performance efficiency, compatibility, usability, reliability, security, maintainability and portability. *Secondly*, QiU characteristics are: effectiveness, efficiency, satisfaction, freedom of risk and context coverage (ISO/IEC 25010 2011). Most PQ and QiU characteristics are composed of a set of related sub-characteristics as explained in table 1.

## 3.1.2 ISO/IEC 25012

Ideally, PQ and QiU models need a complementary data quality (DQ) model which is established in ISO 25012. ISO 25012 defines a data quality model for data retained in a structured format within a computer system and it aims to support the implementation of systems' life cycle processes (ISO/IEC 25012 2008). The quality of data exchanged, processed and used by e-learning systems is essential for successful e-learning due to: (i) elearning systems are primarily designed to deliver knowledge codified in contents i.e. part of data and (ii) the life time of e-learning data (e.g. e-learning lessons, students' marks, etc.) is often longer than system life cycle which necessitates evaluating data quality. DQ model defines fifteen characteristics in the three following categories: a) inherent characteristics: (i) accuracy, (ii) completeness, (iii) consistency, (iv) credibility and (v) currentness; b) inherent and system dependent: (vi) accessibility, (vii) compliance, (viii) confidentiality, (ix) efficiency, (x) precision, (xi) traceability, (xii) understandability; and c) system dependent: (xiii) availability, (xiv) portability and (xv) recoverability as explained in table 1. However, data in e-learning systems are distributed online in different formats (e.g., wikis, videos, pdf documents, etc.) rather than being distributed in a structured format (e.g. database, XML files, etc.). Data includes: (i) data produced by humans such as elearning lessons, which could be in different formats: text, images, videos, etc. and (ii) data captured or produced by system such as: e-learner preferences, e-learner model, etc. ISO 25012 respond to structured data only, but other unstructured e-learning data such as lessons need further extension (e.g. detailed benchmarking developed by educational experts) to critically assess the quality of data and contents.

## 3.2 Description of the proposed evaluation approach

While PQ and QiU models respond to technology-based concerns, DQ model responds to structured data concerns. Although the proposed evaluation approach for e-learning adopts and extends ISO-based models via adding three generic pedagogical characteristics to generally assess model ability to deal with learning issues, it is not sufficient. Therefore, the approach leaves the door open for using additional evaluation approaches such as benchmarking and interviews developed by educational specialists to examine the quality of unstructured e-learning data and the pedagogical value of e-learning system in an integrated way. By integrated way of evaluation we mean combining standard-based approaches and approaches developed by educational experts to provide comprehensive evaluation results covering qualities of systems, data and pedagogical practices. In such way, evaluation results can be integrated, interpreted and can be reused in future. Adopting model-based approach is useful because it provides the ability to better deal with complexity, enhances the agility of software development (Brambilla, Cabot and Wimmer, 2012) and provides a mechanism to define a structured representation of unstructured data (Siegel 2014) which is suitable for elearning. Figure 1 demonstrates the main effectiveness concerns behind the proposed models of the evaluation approach. It also illustrates components targeted by each model and components influenced by different models. This figure is adapted from ISO 25010: 2011, it adds the effectiveness concept, its concerns and their correspondent models and introducing a new component which is related to benchmarking evaluation of unstructured e-learning data.

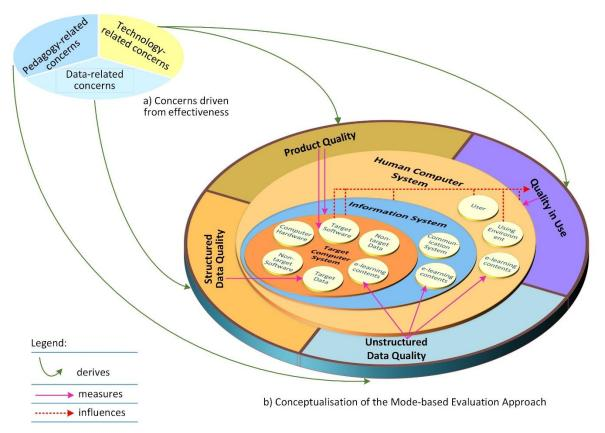


Figure 1: Conceptualisation of the model-based evaluation approach and concerns behind its derivation (Adapted from ISO 25010 2011)

For the purpose of simplifying the proposed evaluation approach and making it more applicable, a limited version of DQ has been adopted since the rest of data qualities have been covered by similar PQ and QiU characteristics. More specifically, the following data qualities: (i) completeness, (ii) accessibility, (iii) compliance, (iv) confidentiality, (v) efficiency, (vi) understandability and (vii) availability are respectively covered by the following product qualities and qualities in use: (i) *functional completeness*, (ii) accessibility, (iii) interoperability and co-existence, (iv) confidentiality, (v) efficiency, (vi) semanticability and (vii) availability. Although, data quality differs from product quality, e-learning system cannot be characterised as confidential unless it is confidential on both levels product and data. Option remains available for those who want to evaluate data qualities apart from product qualities to adopt full data quality model (i.e. 15 characteristics instead of the above-described eight characteristics choice). Table 1 describes the evaluation approach characteristics of PQ, QiU, extended ones and DQ. Despite the comprehensiveness of the ISO-based models, extended qualities are needed due to peculiarities of e-learning domain and hence domain-specific qualities such as pedagogy, semantic and process-based approach has been introduced. This resulted in a model-based evaluation approach that is composed of 42 capabilities and covering the previously-discussed concerns.

Table 1: Model-based Evaluation Framework
---

#	Capability	Description	Source
1.	Interoperability	degree to which two or more systems, products or components can	PQ
		exchange information and use the information that has been exchanged.	
2.	Reusability	degree to which an asset can be used in more than one system, or in	PQ
		building other assets.	
3.	Accessibility	degree to which a product or system can be used by people with the	PQ
		widest range of characteristics and capabilities to achieve a specified goal	
		in a specified context of use.	
4.	Availability	degree to which a system, product or component is operational and	PQ
		accessible when required for use.	

#	Capability	Description	Source
5.	Modularity	degree to which a system or computer program is composed of discrete components such that a change to one component has minimal impact	PQ
		on other components.	
6.	Usability	degree to which a product or system can be used by specified users to achieve specified goals with effectiveness, efficiency and satisfaction in a	PQ
		specified context of use.	
7.	Modifiability	degree to which a product or system can be effectively and efficiently	PQ
<i>·</i> ·		modified without introducing defects or degrading existing product quality.	
8.	Performance	performance relative to the amount of resources used under stated	PQ
0.	Efficiency	conditions.	FQ
9.	Resource	degree to which the amounts and types of resources used by a product	PQ
	Utilisation	or system when performing its functions meet requirements.	
10.	Compatibility	degree to which a product, system or component can exchange information with other products, systems or components, and/or perform its required functions, while sharing the same hardware or software environment.	PQ
11.	Co-existence	degree to which a product can perform its required functions efficiently	PQ
		while sharing a common environment and resources with other products,	-
		without detrimental impact on any other product.	
12.		degree to which a product or system provides the correct results with the	PQ
	correctness	needed degree of precision	
13.		degree to which the set of functions covers all the specified tasks and	PQ
	Completeness	user objectives.	
14.	Learnability	degree to which a product or a system can be used by specified users to	PQ
		achieve specified goals of learning to use the product or system with	
		effectiveness, efficiency, freedom from risk and satisfaction in a specified	
		context of use.	
15.		degree to which users can recognize whether a product or a system is	PQ
	Recognisability	appropriate for their needs.	
16.	Confidentiality	degree to which a product or a system ensures that data are accessible only to those authorized to have access	PQ
17	Functional	degree to which a product or a system provides functions that meet	PQ
±7.	Suitability	stated and implied needs when used under specified conditions.	
18	Trust	degree to which a user or other stakeholder has confidence that a	QiU
10.	must	product or a system will behave as intended	QIU
19.	Flexibility	degree to which a product or system can be used with effectiveness,	QiU
13.	Tickibility	efficiency, freedom from risk and satisfaction in contexts beyond those	QIU
		initially specified in the requirements. For instance, adapting a product	
		for additional user groups.	
20.	Effectiveness	accuracy and completeness with which users achieve specified goals	QiU
21.		resources expended in relation to the accuracy and completeness with	QiU
	,,,	which users achieve goals.	- <b>.</b> .
22.	Satisfaction	degree to which user needs are satisfied when a product or a system is	QiU
	2305,4000	used in a specified context of use.	2,0
23.	Adaptability	degree to which a product or system can effectively and efficiently be	EC,
	, ,	adapted for different or evolving hardware, software or other	Adapted
		operational or usage environments where this adaptability is <i>initiated by</i>	from
		the user him/herself not the system.	PQ
24.	Adaptivity	degree to which a product or system can effectively and efficiently be	EQ
24.		adaptive for different or evolving user requirements where this adaptivity	-~
		is initiated by the system itself without direct user initiation (Weibelzahl	
		2005). Personability is a subtype of adaptivity.	
25.	Discoverability	degree to which an artefact (e.g. LO) can be automatically discovered.	EQ
27			-~
25.	Extendability	degree to which an artefact (e.g. system, component, etc.) can be	EQ

#	Capability	Description	Source
27.	Adoption Flexibility	degree to which an artefact (e.g. model, system, etc.) can be applied by institution without complex changes required from the institutions. This	EQ
		includes organisational, cultural or technological changes.	
28.		degree to which a product or system can effectively and efficiently be	EQ
	Adaptability	adapted for changing or evolving user requirements during runtime.	
29.	Semanticability	degree to which an artefact can capture its usage contexts by specific	EQ
		user so system functionalities become more meaningful to the user.	
30.	Intelligentability	degree to which an artefact can use unconventional (i.e. artificial intelligence) techniques to provide outcomes with a sufficient level of effectiveness, efficiency and satisfaction.	EQ
31.	Processability	degree to which an artefact can utilise business process techniques included in design, management, enactment and analysis of operational business processes (Aalst, Hofstede and Weske 2003).	EQ
32.	Pedagogical Neutrality	degree to which different pedagogical principles, models and frameworks can be represented to the sufficient level (Koper and Van Es 2003).	EQ
33.	Pedagogical Expressiveness	degree to which an artefact can express a wide range of possible pedagogical scenarios (Caeiro-Rodríguez, Anido-Rifón and Llamas-Nistal 2010). A pedagogical scenario represents a learning/teaching scenario from pedagogical perspective, this does not cover technological issues.	EQ
34.	Pedagogical Usefulness	degree to which a learner is satisfied with his/her perceived achievement of learning objectives, material fitness and learning outcomes based on his/her interaction with an artefact (e.g. LO).	EQ
35.	Accuracy	degree to which data have attributes that correctly represent that true value of the intended attribute of a concept or event in a specific context of use.	DQ
36.	Consistency	degree to which data have attributes that are free from contradiction and are coherent with other data in a specific context of use.	DQ
37.	Credibility	degree to which data have attributes that are regarded as true and believable by users in a specific context of use.	DQ
38.	Currentness	degree to which data have attributes that are of the right age in a specific context of use.	DQ
39.	Precision	degree to which data have attributes that are exact or that provide discrimination is a specific context of use.	DQ
40.	Traceability	degree to which data have attributes that provide an audit trail of access to the data and of any changes made to the data in a specific context of use.	DQ
41.	Portability	degree to which data have attributes that enable them to be installed, replaced or moved from one system to another while preserving the existing quality in a specific context of use.	DQ
42.	Recoverability	degree to which data have attributes that enable them to maintain and preserve a specified level of operations and quality, even in the event of failure, in a specific context of use.	DQ

Keys:

Symbol	Description
PQ	Product Quality Model (ISO/IEC 25010 2011)
DQ	Data Quality Model (ISO/IEC 25012 2008)
QiU	Quality in Use Model (ISO/IEC 25010 2011)
EQ	Newly introduced qualities

# 4. Proof of Concept: Application of the Proposed Evaluation Approach

As a proof of concept and in order to test the effectiveness of the proposed evaluation approach, we apply it to a case study. The following process is followed: First, researchers identify a group of different e-learning models where differences in terms of scale, technologies used and services provided between models exist. Second, we apply the evaluation approach on the chosen models to evaluate them. This evaluation is based on

actually evaluating and testing the selected e-learning models which are derived by carrying out extensive literature review where these models have been described. Third, researchers document the results of each model. Fourth, researchers visually represent the results and reflect on their commonalities and specialities.

The following models have been chosen: (i) Learning Object (LO), (ii) IMS Learning Design (IMS LD), (iii) Massive Online Open Courses (MOOCs), (iv) Intelligent Tutoring Systems (ITS) and (v) Responsive Open Learning Environment (ROLE) where the above evaluation process has been applied. Due to space restrictions we can not presented detailed outcome of each step but final results are partly presented. The chosen models vary from a simple model such as LO to complicated models e.g. ROLE and ITS, also from widely-adopted models e.g. MOOCs to standard e.g. IMS LD. We thoroughly studied and evaluated the models one by one using the proposed approach and selected evaluation results are presented below in Figures 2 and 3.

As part of the investigation it is found that the key capabilities offered by LO model are: interoperability, reusability, accessibility, availability, modularity and discoverability. Furthermore, ITS and ROLE share common capabilities such as adaptivity, semanticability, interoperability, intelligentability and pedagogical value. Figure 2 and 3 illustrate which of the five chosen e-learning models offer any of the pedagogical, process-based and extended technical capabilities. In both figures, the stereotypes <<extended pedagogy>>, <<extended process>> and <<extended technical>> refer to newly introduced capabilities (i.e. not existed in ISO 25010 and 25012) in pedagogy, process and technical domains. Most ITSs follow problem-based teaching approach, hence they explicitly exhibit pedagogical value but they are not neutral nor expressive because they cannot represent other pedagogical scenarios. In contrast, IMS LD is more pedagogical neutral and expressive because it can model different pedagogical scenarios. Additionally, IMS LD is the only model out of the selected models that offers processability because it explicitly allows defining a process to be followed by the learner based on a group of learning activities, while learning processes in other models are codified in the system and cannot be changed. Finally, figure 2 and 3 shows part of the results only due to the space restrictions.

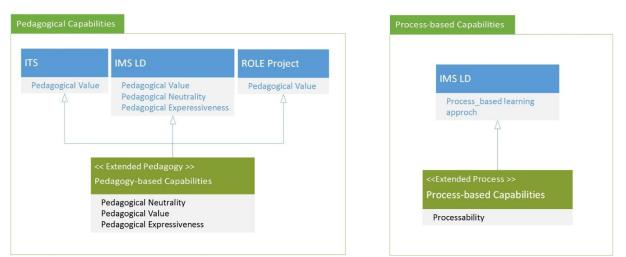


Figure 2: Pedagogical and Process-based capabilities



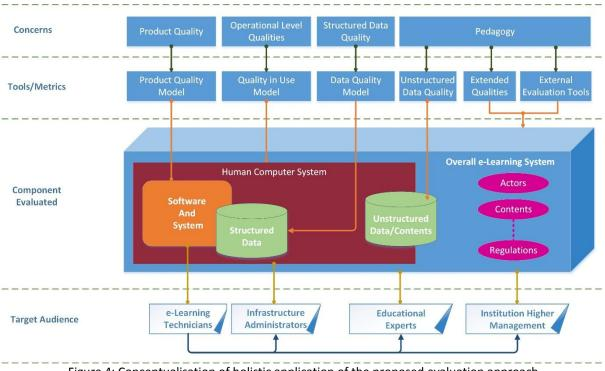
Figure 3: Extended technical capabilities

## 5. Discussion and Reflections

The above proposed evaluation approach for e-learning is a first step towards more comprehensive and holistic evaluation of e-learning models. The application of the proposed evaluation approach to five elearning models, with variety of capabilities, aimed to assess the effectiveness as well as the applicability of the proposed approach. Preliminary results shown in the previous section indicate that it can be used precisely derive capabilities of different e-learning models since all models are compared against a list of well-structured and defined criteria. However, further work is needed to check whether the proposed approach is sufficient enough to evaluate the effectiveness of e-learning models. For instance, in Figure 2 pedagogical value is present in ITS, IMS LD and ROLE but it is not clear to what extent the pedagogical value is mature in these models. This suggests assigning weights to metrics so that different capabilities can be measured and compared between different e-learning models. Furthermore, discovered capabilities differ in terms of their impact and measurement. For instance, interoperability is one of the key capabilities because it impacts the completeness of achieving a specific goal by a given e-learning system. Nonetheless, pedagogical capabilities seem more challenging since they cover processes, experiences learners gain, outcomes and relationships of teaching and learning in higher education (REA 2006). Therefore, measuring the pedagogical effectiveness depends on number of factors such as: data used in e-learning systems, roles of actors and their interaction with the systems (e.g. instructors, technical support, etc.), tools and algorithms behind the scene, to mention but a few. This also reaffirms above arguments that there is a need for accurate metrics and scale to assess to what extent the discovered capabilities are implemented by a particular model. This metrics based assessment is under development in the current stage of research.

One aspect which is missing in this paper is a complete guide to instantiate and/or apply the above evaluation framework which is being developed and will be part of the future work. Applying the proposed evaluation approach is not straightforward because it is composed of different models (e.g. PQ) driven by different concerns. Each of these models targets a specific component i.e. part of the e-learning model and delivers evaluation results to specific target audience (e.g. technicians, management, etc.) Figure 4 explains the main concerns behind this evaluation approach, links these concerns with the corresponding models/metrics, connect these models with their targets (i.e. part of the e-learning system) and finally explicate the target audience who are interested in evaluating this particular part of the e-learning product quality such as resource utilisation and co-existence, but this is not valid in the case of management and educational experts. Moreover, some qualities might be influenced/targeted by or more than one model and consequently require careful evaluation considerations. For instance, performance can be influenced by the software itself or network infrastructure. As introduced above, this evaluation approach allows combining standard approaches

with institution-specific approaches e.g. benchmarking or subject-specific e.g. custom metrics for engineering disciplines, which may lead to conflicting assessment criteria and would require resolution. Also, instantiation process is needed for wider adoption of this evaluation approach. To conclude, Effective instantiation process will add the value for this holistic approach and make its application successful.



# Figure 4: Conceptualisation of holistic application of the proposed evaluation approach

#### 6. Conclusion

In this paper researchers introduce a first step towards developing a new holistic evaluation approach for elearning effectiveness. In its current stage, standard-based approach has been adopted to respond to three main concerns of e-learning systems. First, *product quality* standard handles software static characteristics and system dynamic characteristics. Second, *quality in use* standard handles system use by a certain stakeholder in a certain context. Thirdly, *data quality* standard handles structured data retained in the system. Meanwhile, the proposed approach leaves the door open for adopting institution-specific additional tools and measures (e.g. benchmarking) to assess other e-learning components such as pedagogy and contents. Based on the successful indications shown in section 4 where this approach is applied on five selected e-learning models, we are developing further measures and scale for assessing the discovered capabilities as well as a rigorous instantiation process to guide the application of the proposed evaluation approach.

#### References

Abu Shaban, S. and Hammad, R. (2006) *Evaluating The Use of WebCT in Teaching at The Islamic University of Gaza*, The 4th Conference on e-learning applications at The American University, Cairo.

Caeiro-Rodríguez, M., Anido-Rifón, L. and Llamas-Nistal, M. (2010) *Challenges in Educational Modelling: Expressiveness of IMS Learning Design*, Subscription Prices and Ordering Information, Vol. 13, no. 4, pp. 215-226.

Chua, B.B. and Dyson, L.E. (2004) *Applying the ISO 9126 model to the evaluation of an e-learning system*, Beyond the comfort zone: Proceedings of the 21st ASCILITE Conference, pp. 184, Perth.

Halachev, P.M. (2009) *E-learning effectiveness*, Interactive Computer Aided Learning International Conference Kessel University Press, Austria.

Hammad, R., Odeh, M. and Khan, Z. (2013) *Towards A Generic Requirements Model for Hybrid and Cloud-based e-Learning Systems*, The IEEE 5th International Conference on Cloud Computing Technology and Science (CloudCom) pp. 106, Bristol.

Hand, A. (2012) *Evaluating the suitability of current Authoring Tools for developing e-learning Resources,* Heriot Watt University.

ISO/IEC 25010 (2011) Systems and software engineering–Systems and software Quality Requirements and Evaluation (SQuaRE)–System and software quality models, International Standard Organisation, Geneva.

ISO/IEC 25012 (2008) Software product Quality Requirements and Evaluation (SQuaRE): Data quality model, International Standard Organization, Geneva.

Johnson, R.D., Gueutal, H. and Falbe, C.M. (2009) *Technology, trainees, metacognitive activity and e-learning effectiveness,* Journal of Managerial Psychology, vol. 24, no. 6, pp. 545-566.

Brambilla, M., Cabot, J. and Wimmer, M. (2012) *Model-driven software engineering in practice, Synthesis Lectures on Software Engineering*, Morgan & Claypool Publishers.

Khan, Z. (2009) Bridging the gap between business process models and service-oriented architectures with reference to the grid environment, International Journal of Grid and Utility Computing, 2 (4). pp. 253-283. ISSN 1741-847X.

Khan, Z., Ludlow, D. and Rix, J. (2012) *Applying the criteria indicators and metrics evaluation method on ICT research: The HUMBOLDT project. Research Evaluation Journal*, 22 (1). pp. 30-40. ISSN 0958-2029.

Koper, R. and Van Es, R. (2003) *Modelling units of learning from a pedagogical perspective,* In Learning Network and Learning Design, Open University, Netherland.

Lew, P., & Olsina, L. (2011). *Instantiating web quality models in a purposeful way*, In Web Engineering (pp. 214-227). Springer Berlin Heidelberg.

Novo-Corti, I., Varela-Candamio, L., & Ramil-DíAz, M. (2013). *E-learning and face to face mixed methodology: Evaluating effectiveness of e-learning and perceived satisfaction for a microeconomic course using the Moodle platform,* Computers in Human Behaviour, 29(2), 410-415.

Murray, M. C., & Pérez, J. (2015) *Informing and performing: A study comparing adaptive learning to traditional learning*, Informing Science: the International Journal of an Emerging Transdiscipline, 18, 111-125.

Panunzio, M., and Vardanega, T. (2014). An architectural approach with separation of concerns to address extra-functional requirements in the development of embedded real-time software systems, Journal of Systems Architecture, 60(9), 770-781.

Peters-Anders, J., Loibl, W., Züger, J., Khan, Z., & Ludlow, D. (2014). *Exploring Population Distribution and Motion Dynamics through Mobile Phone Device Data in Selected Cities–Lessons Learned from the UrbanAPI Project*, Proceedings of the International Conference on Urban Planning and Regional Development in the Information Society (REAL CORP), Vienna, Austria.

RAE (2006) Generic statement on criteria and working methods, Research Assessment Exercise, UK.

Rafique, I., Lew, P., Abbasi, M. Q. and Li, Z. (2012). *Information quality evaluation framework: Extending ISO 25012 data quality model*. World Academy of Science, Engineering and Technology, 65, 523-528.

Siegel, J.M. (2014) Model Driven Architecture (MDA): MDA Guide revision. 2.0, Object Management Group.

Tseng, M. L., Lin, R. J., & Chen, H. P. (2011). *Evaluating the effectiveness of e-learning system in uncertainty,* Industrial Management & Data Systems, 111(6), 869-889.

Van Der Aalst, Wil MP, Ter Hofstede, A.H. and Weske, M. (2003) *Business process management: A survey,* In Business process management, eds. Van Der Aalst, Wil MP & M. Weske, Springer Berlin, Heidelberg, pp. 1-12.

Walker, R., Voce, J., Nicholls, J., Swift, E., Ahmed, J., Horrigan, S. and Vincent, P. (2014) 2014 Survey of *Technology Enhanced Learning for higher education in the UK*, Universities and Colleges Information Systems Association (UCISA), Oxford, UK.

Weibelzahl, S. (2005) *Problems and pitfalls in the evaluation of adaptive systems*, 10th International Conference on User Modelling (UM'05), eds. S. Weibelzahl, A. Paramythis and J. Masthoff, IRM Press, 24th to 30th July 2005, pp. 285.

Williams, K., Kear, K. and Rosewell, J. (2012) *Quality Assessment for E-learning: a Benchmarking Approach*, European Association of Distance Teaching Universities (EADTU), Heerlen, Netherlands.